Data to Insight is the sector-led service for local authority children's data professionals, working with support from the ADCS, DLUHC, DfE and Ofsted to help make better use of data.



Children's services Analysis Tool (ChAT)

Based on Ofsted's ILACS Annex A dataset / Inspection Report

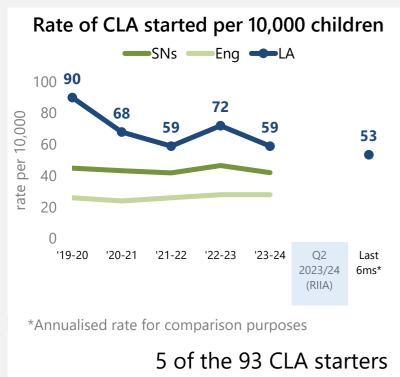
Middlesbrough

22 January 2025

Children Looked After (CLA) started and ceased in the last 6 months

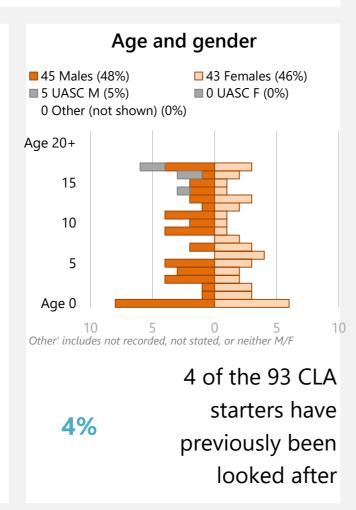
from 23/07/2024 to 22/01/2025

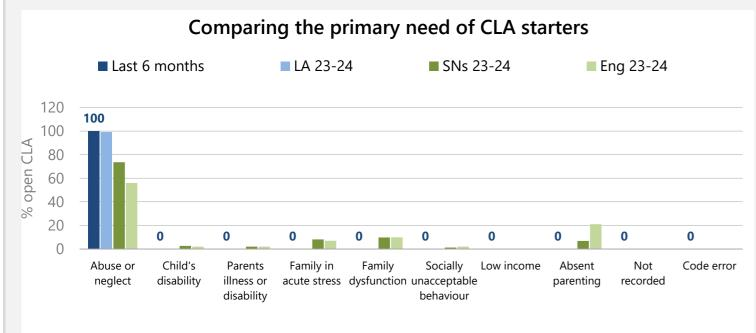
93 CLA started in the last 6 months



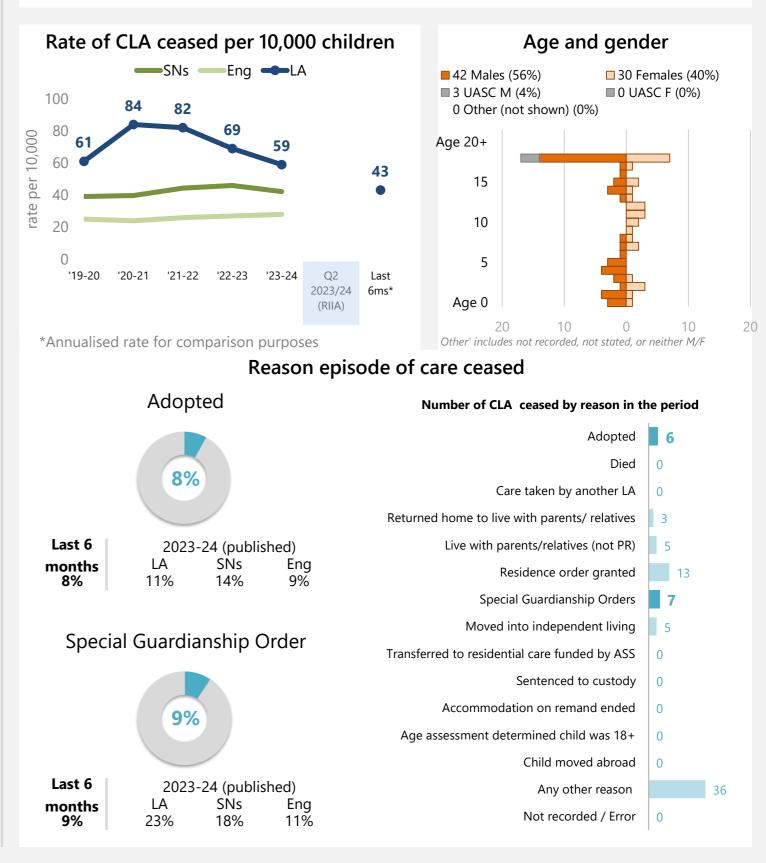
5 of the 93 CLA starters
were unaccompanied
asylum seeking children
(UASC)

#REF!





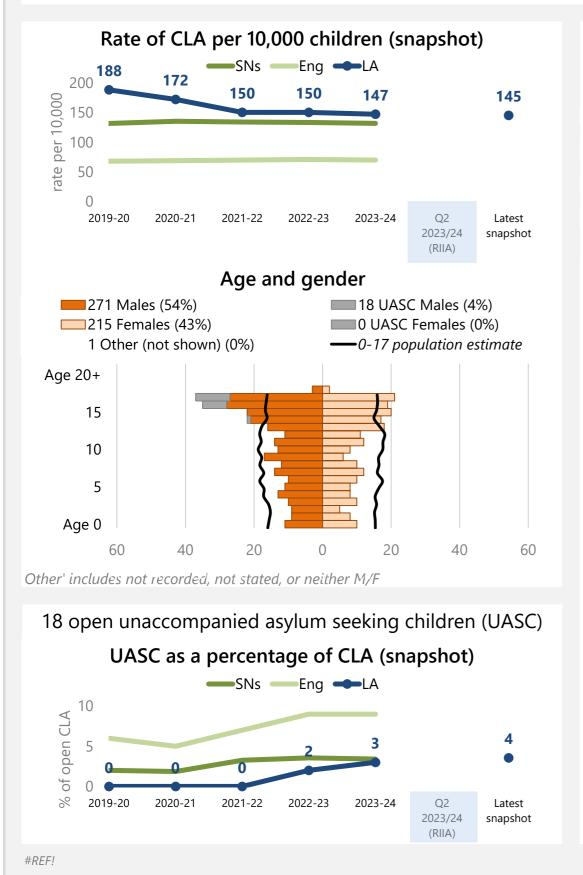
75 CLA ceased in the last 6 months

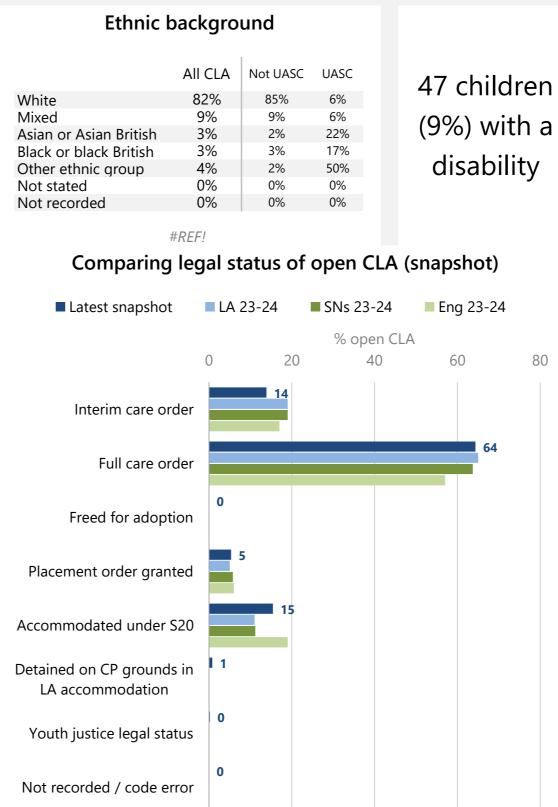


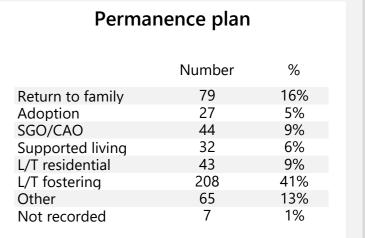
Children Looked After (CLA) with an open episode of care

Snapshot 22/01/2025

505 Children Looked After (CLA) with an open episode of care

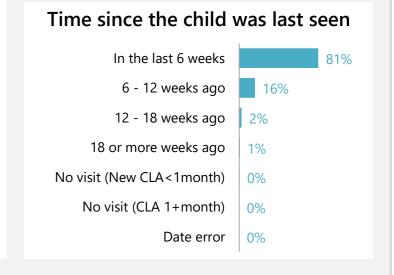








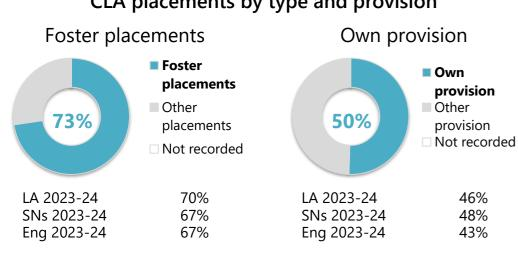
Time since latest review



Children Looked After (CLA) placements

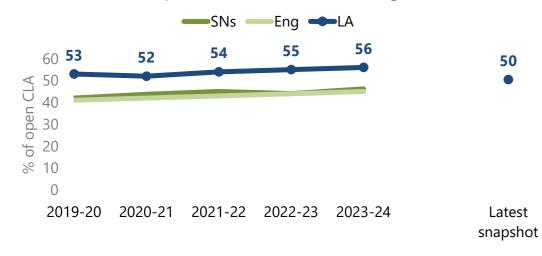
Snapshot 22/01/2025

CLA placements by type and provision

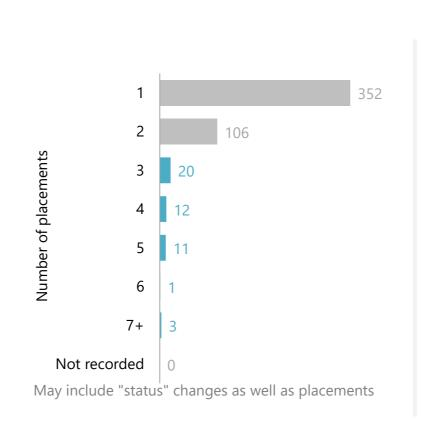


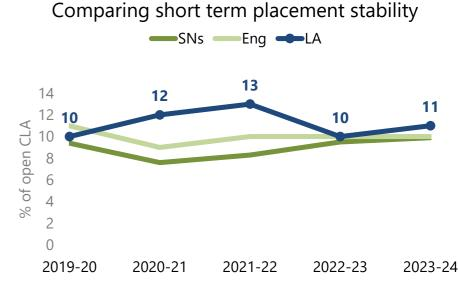
Placement type (open CLA)	Own LA	Private	Other	Total
Foster placement	232	98	37	367
Placed for adoption	0	0	7	7
Placed with parents	0	0	26	26
Independent living	0	0	0	0
Residential employment	0	0	0	0
Residential accommodation	2	15	0	17
Secure Children's Homes	0	0	1	1
Children's Homes	16	39	0	55
Residential Care Home	0	0	0	0
NHS/Health Trust	0	0	1	1
Family Centre	0	0	0	0
Young Offender Institution	0	0	1	1
Residential school	0	0	0	0
Other placements	5	25	0	30
Temporary placement	0	0	0	0
Total placements	255	177	73	505

CLA placements out of borough



Number of placements in the last 12 months



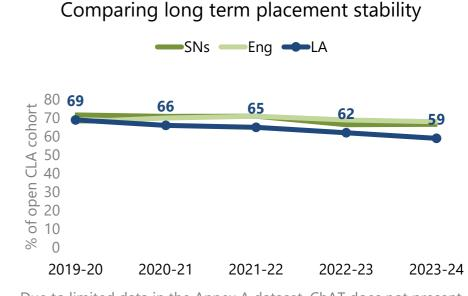


Due to limited data in the Annex A dataset, ChAT does not present short-term stability alongside published statistics

Duration of placements

Duration of latest placement for each current CLA aged under 16 who have been looked after for 2½ years or more





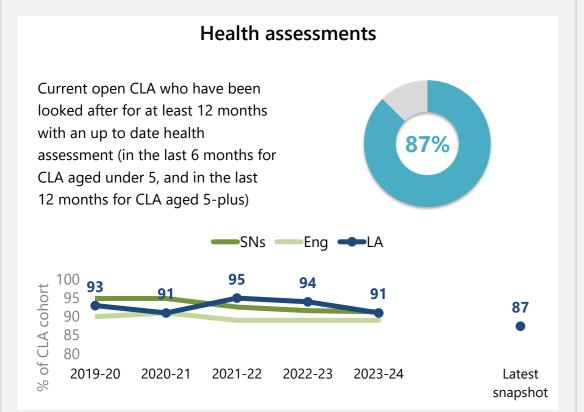
Due to limited data in the Annex A dataset, ChAT does not present long-term stability alongside published statistics

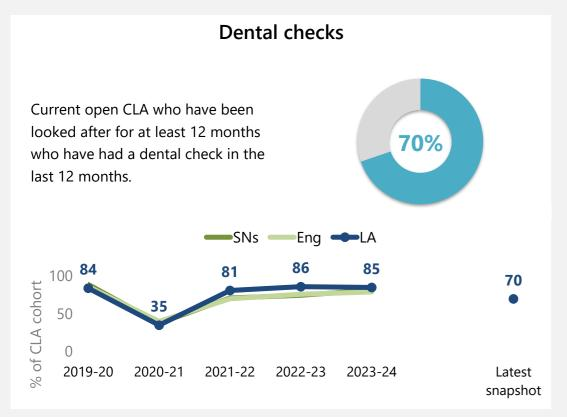
Children Looked After (CLA) health and missing/absent from placement

Snapshot 22/01/2025

Health

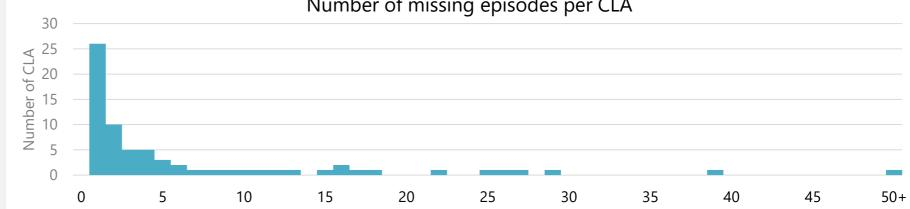
374 current open CLA looked after for at least 12 months





Missing from placement

Number of missing episodes per CLA



70 of 580 looked after children had a missing incident in the last 12 months

	Latest data	LA 23-24	SNs 23-24	Eng 23-24
Number of all CLA with a missing incident	70 of 580	83		
Percentage of all CLA with a missing incident	12%	12%	11%	11%
Total number of missing incidents for all CLA	503	431		
Average number of incidents per CLA who went missing	7.2	5.2	6.7	6.5

Missing incidents - return home interviews

	Latest data	
Missing children offered return interview	67 of 70	96%
Missing children not offered return interview	0 of 70	0%
Missing children return interview offer not recorded	3 of 70	4%
Missing children where return interview was n/a	0 of 70	0%
	Latest data	
Missing children accepted return interview	46 of 67	69%
Missing children not accepted return interview	19 of 67	28%
Missing children return interview acceptance not recorded	2 of 67	3%



Absent from placement

10 of 580 looked after children had an absent incident in the last 12 months

	Latest data	LA 23-24	SNs 23-24	Eng 23-24
Number of all CLA with an absent incident	10 of 580	С		
Percentage of all CLA with an absent incident	2%	С	2%	2%
Total number of absent incidents for all CLA	22	С		
Average number of incidents per CLA who were absent	2.2	С	8.0	4.0

Care leavers eligibility, PA allocation and pathway plans

Snapshot 22/01/2025

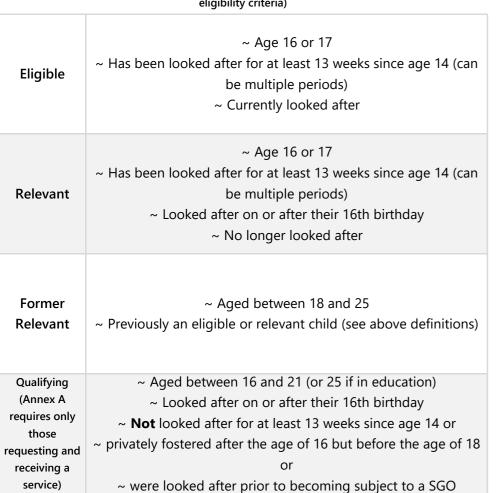
467 care leavers who have reached the threshold for receiving leaving care services

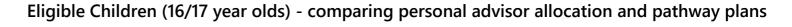
Care leavers by age and eligibility

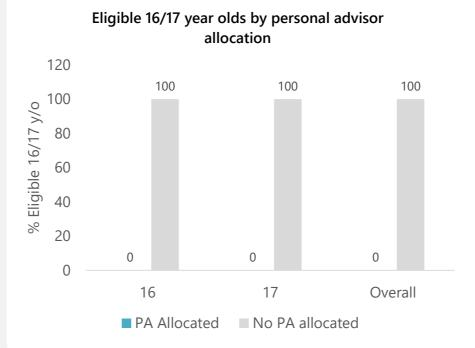
(where highlighted, please check eligibility/age criteria)

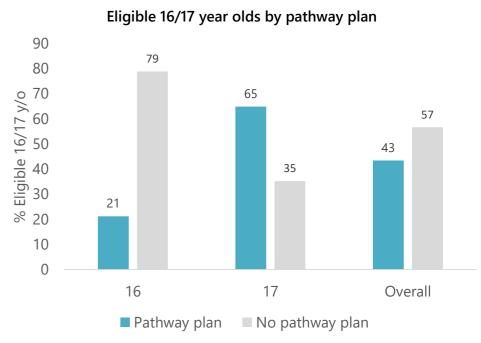
	Eligible	Relevant	Former Relevant	Qualifying	Other	Total
16	52	1	0	0	0	53
17	54	4	0	2	0	60
18	0	0	60	3	0	63
19	0	0	56	2	0	58
20	0	0	57	2	0	59
21	0	0	64	0	0	64
22	0	0	35	0	0	35
23	0	0	41	0	0	41
24	0	0	34	0	0	34
Other	0	0	0	0	0	0
Total	106	5	347	9	0	467

Care leaver eligibility summary (please refer to DfE guidance for full eligibility criteria)

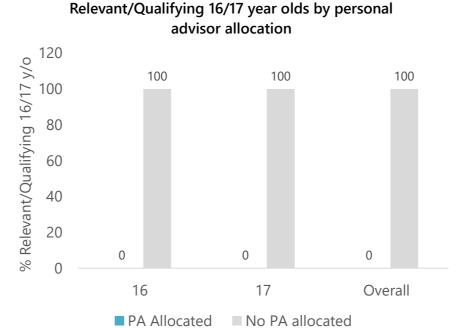


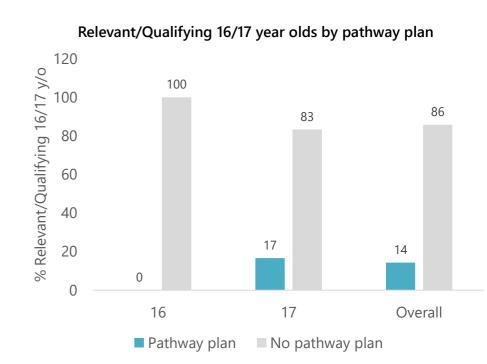






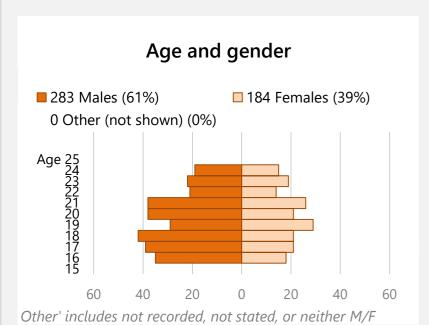
Relevant and Qualifying Children (16/17 year olds) - comparing personal advisor allocation and pathway plans





Snapshot 22/01/2025

Care leavers demographics and UASC



#REF!

White 75% Mixed 7% Asian or Asian British 5% Black or black British 6% Other ethnic group 7% Not stated 0%

45 (10%) care leavers with a disability

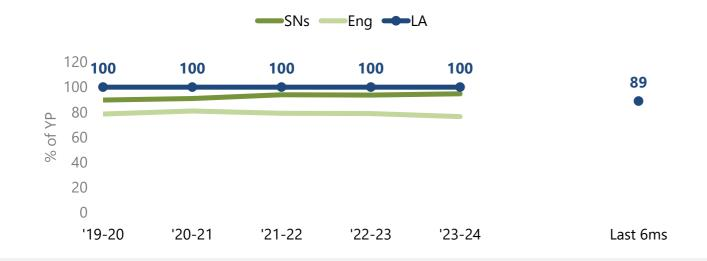
Not recorded

#REF!

0%

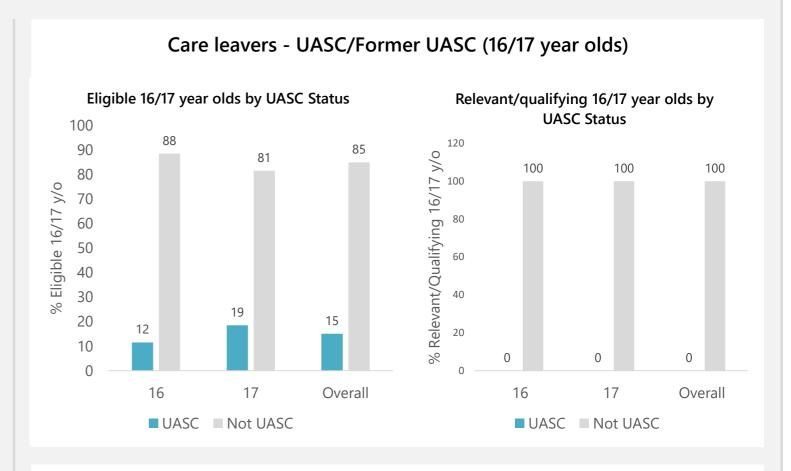
Remained in care until aged 18

YP who ceased to be looked after aged 16-plus who were looked after until their 18th birthday



Aged 18 Aged 19-20 ■ SNs Eng LA SNs Eng 35 ⁴¹ 36 ³⁸ 30 63 68 62 58 61 62 2021-22 2022-23 2023-24 2023-24 2020-21 2020-21 2021-22 2022-23

Remain with former foster carer

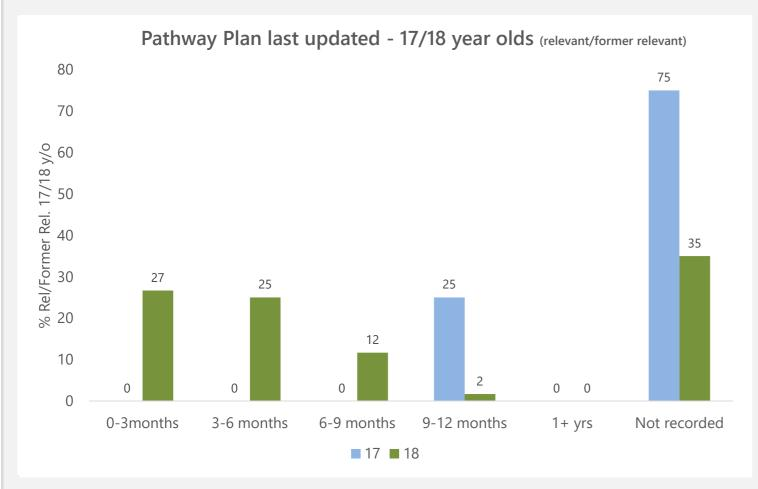


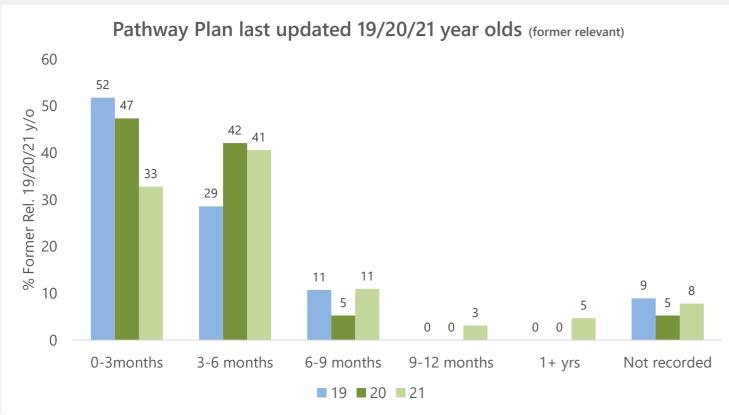
Care leavers - UASC/Former UASC (17/18 & 19/20/21 year olds) Relevant/former relevant 17/18 year olds Former relevant 19/20/21 year olds by by UASC Status **UASC Status** 120 100 90 100 17/18 y/o 100 80 у/о 80 Rel. 19/20/21 70 60 % Rel/Former Rel. 60 50 40 30 20 20 12 11 6 10 17 18 Overall 19 20 21 Overall

■ Former UASC ■ Not former UASC

■ UASC/Former UASC ■ Not UASC/Former UASC

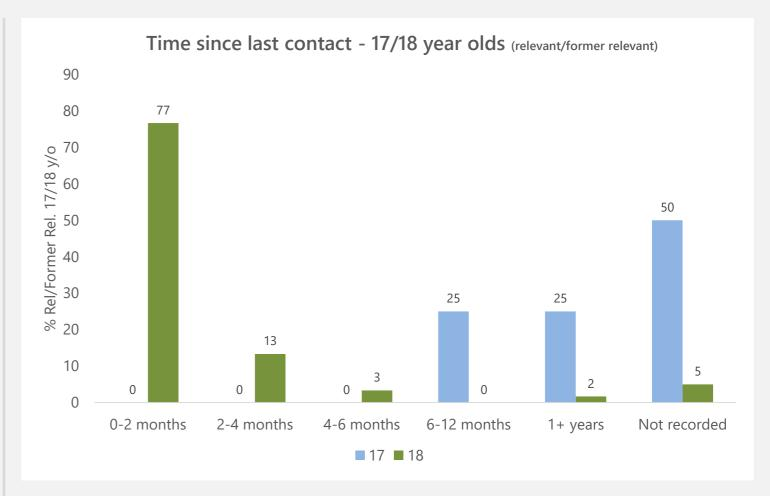
Care leavers pathway plan and contact timescales

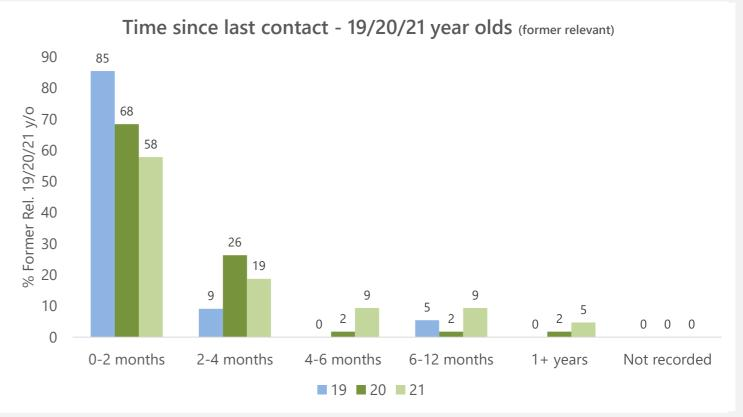




#REF!

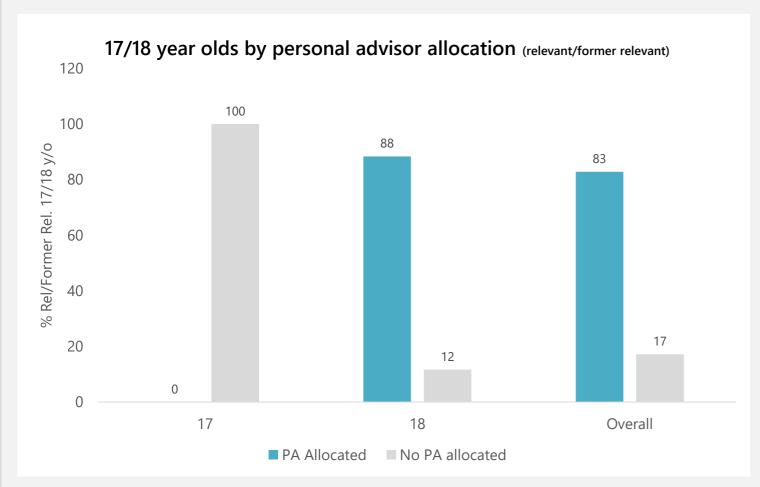


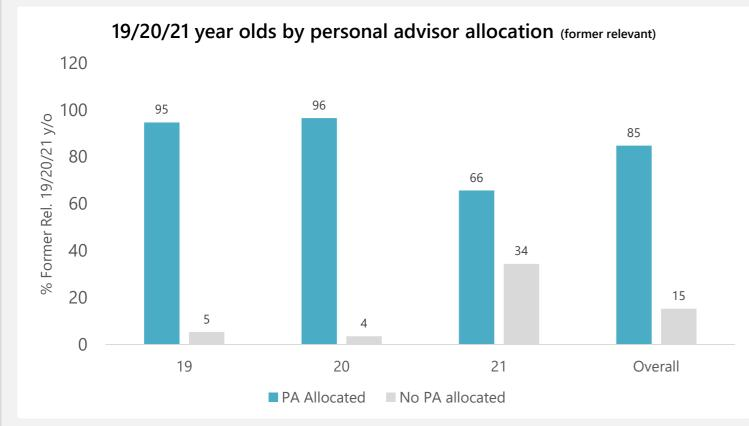




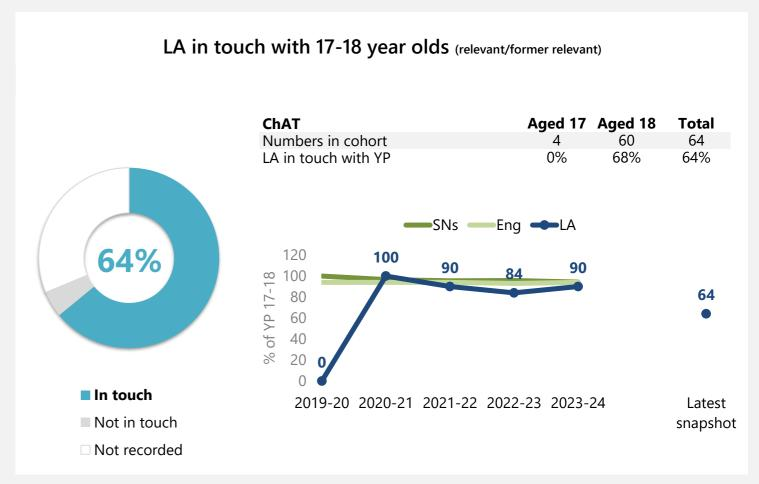
Snapshot 22/01/2025

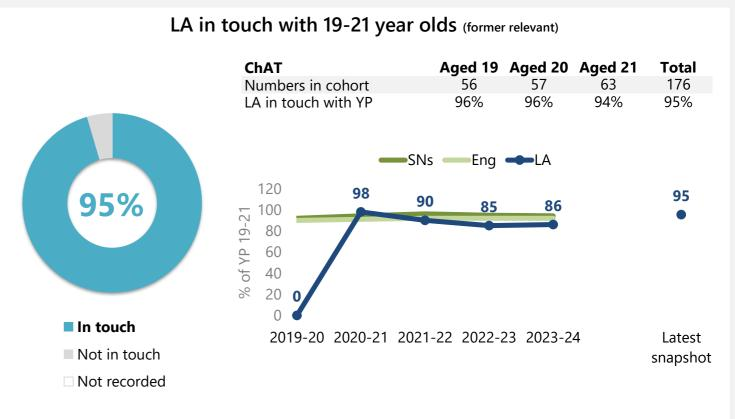
Care leavers PA allocation and in touch



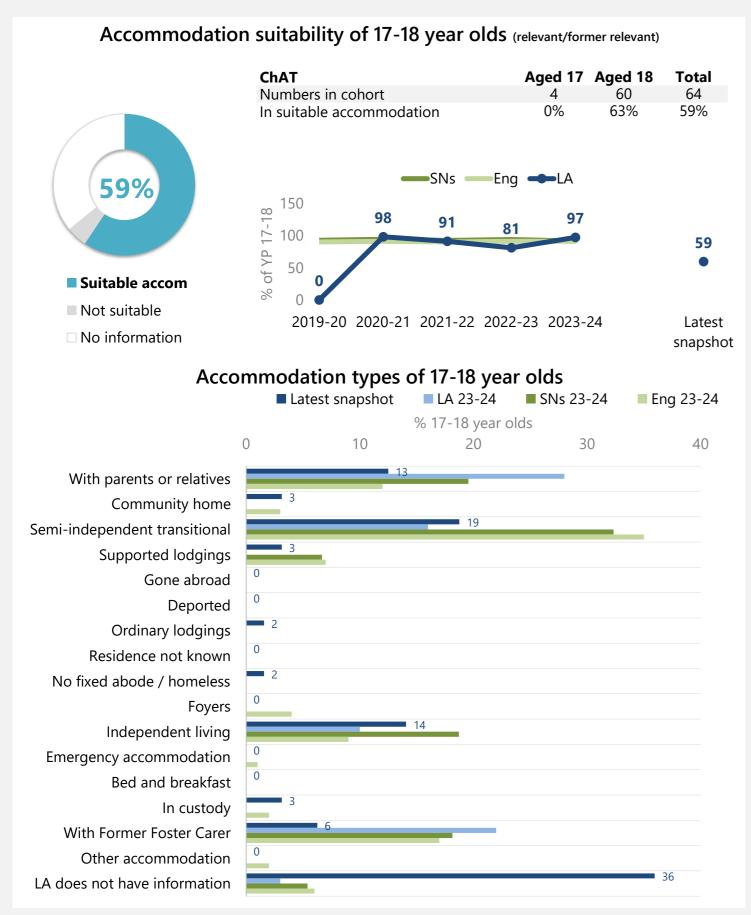


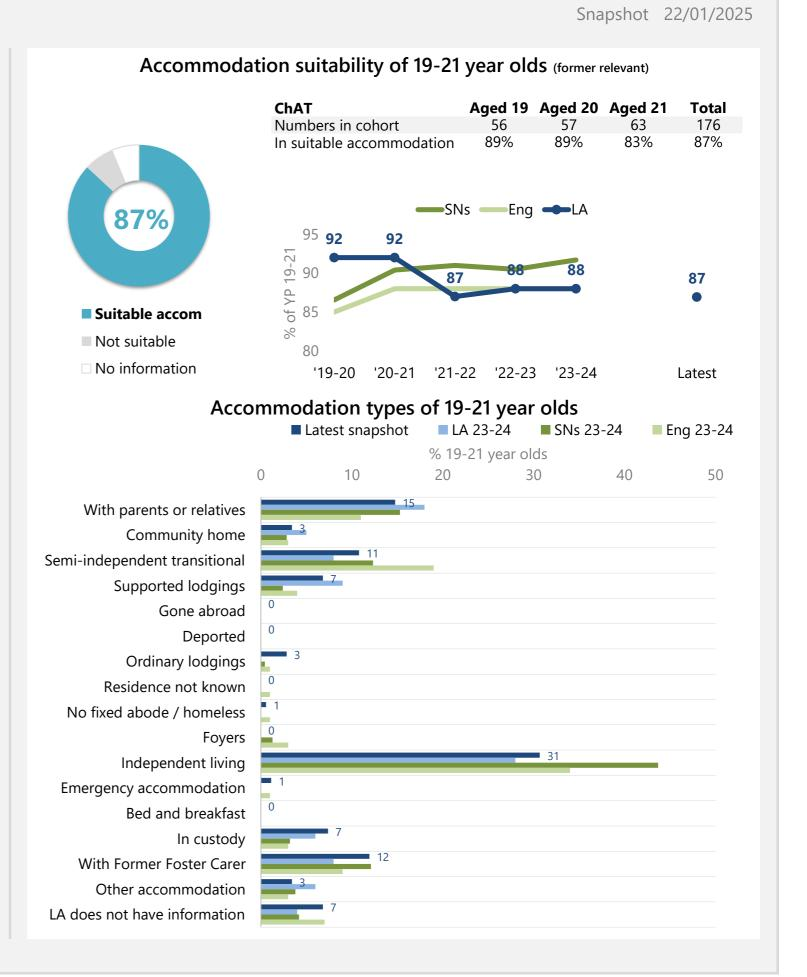
#REF!





Care leavers accommodation suitability and type





Care leavers activity (Education, Employment, or Training)

