Data to Insight is the sector-led service for local authority children's data professionals, working with support from the ADCS, DLUHC, DfE and Ofsted to help make better use of data.



Children's services Analysis Tool (ChAT)

Based on Ofsted's ILACS Annex A dataset / Inspection Report

Middlesbrough

25 March 2025

Children Looked After (CLA) started and ceased in the last 6 months

from 26/09/2024 to 25/03/2025

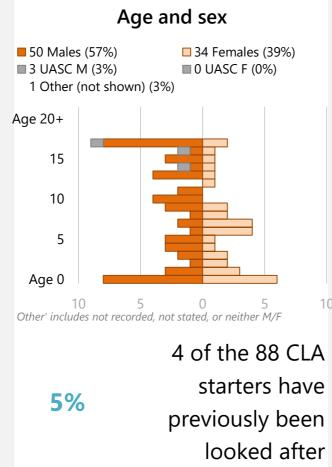
88 CLA started in the last 6 months

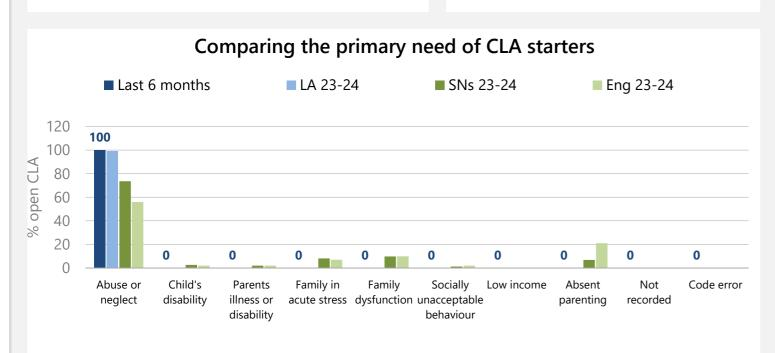


asylum seeking children

3%

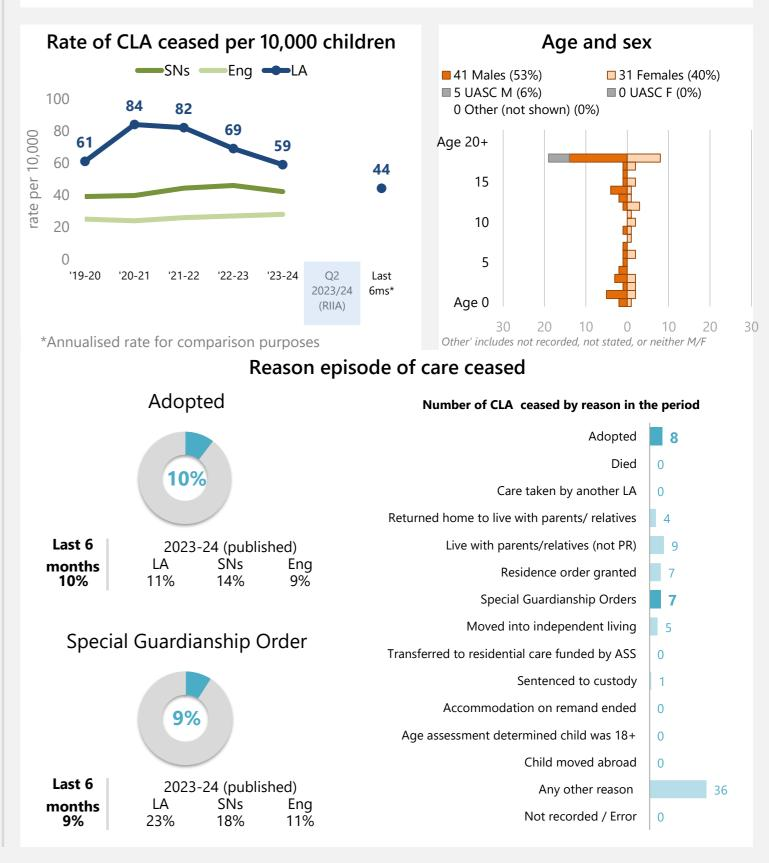
#REF!





(UASC)

77 CLA ceased in the last 6 months



45 children

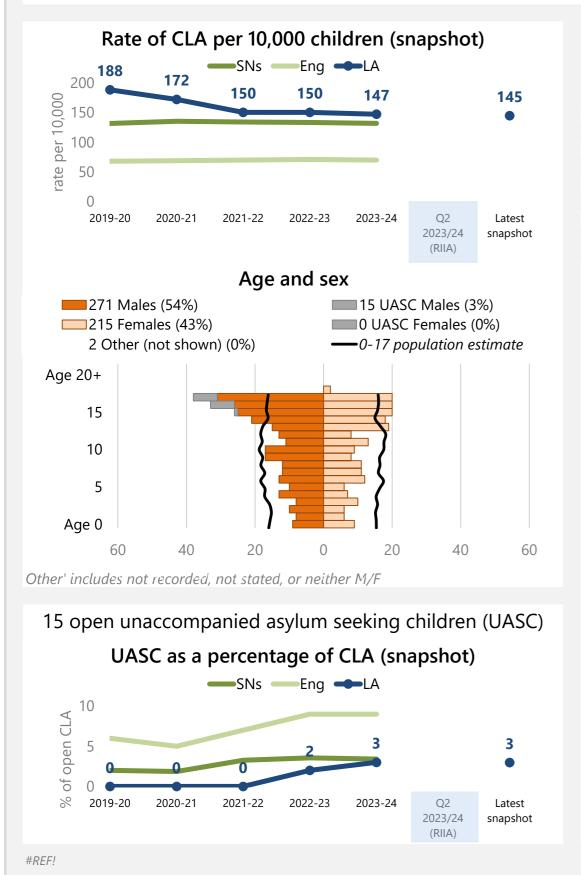
(9%) with a


disability

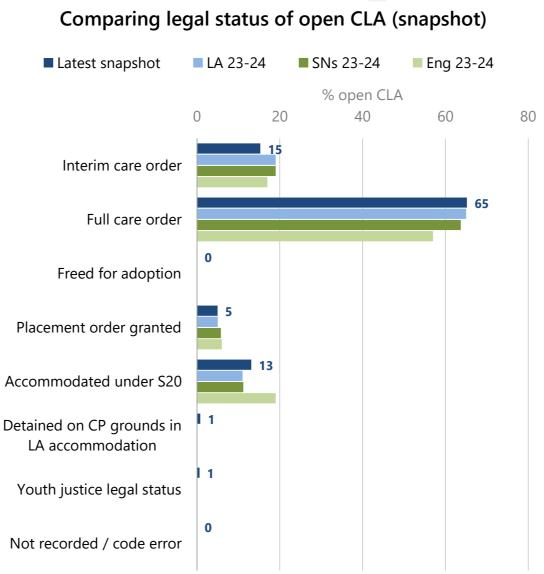
Children Looked After (CLA) with an open episode of care

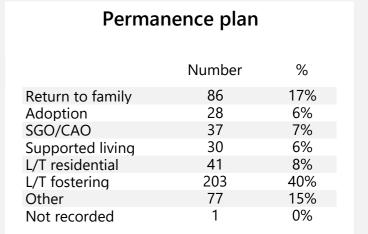
Snapshot 25/03/2025

503 Children Looked After (CLA) with an open episode of care

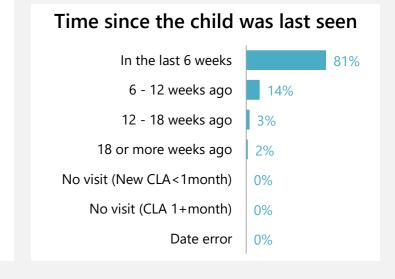








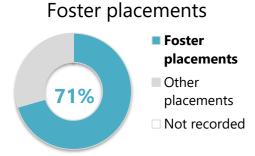


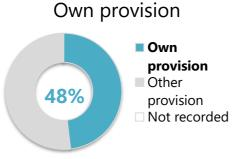


Children Looked After (CLA) placements

Snapshot 25/03/2025

CLA placements by type and provision



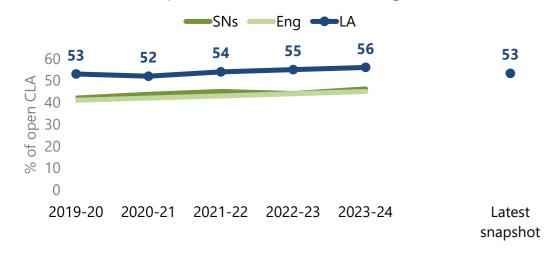


| LA 2023-24 | 70% |
|-------------|-----|
| SNs 2023-24 | 67% |
| Eng 2023-24 | 67% |

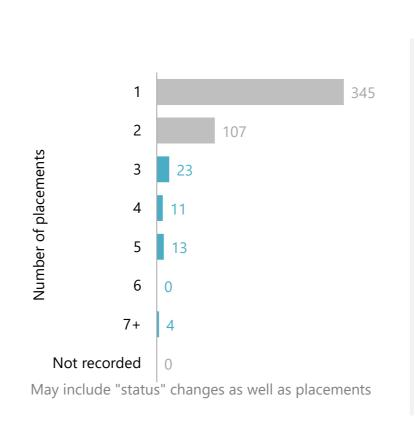
| LA 2023-24 | 46% |
|-------------|-----|
| SNs 2023-24 | 48% |
| Eng 2023-24 | 43% |

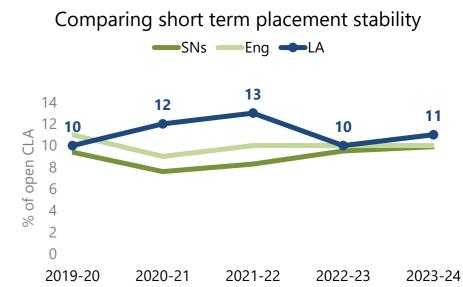
| Placement type (open CLA) | Own LA | Private | Other | Total |
|----------------------------|--------|---------|-------|-------|
| Foster placement | 218 | 100 | 37 | 355 |
| Placed for adoption | 0 | 0 | 8 | 8 |
| Placed with parents | 0 | 0 | 34 | 34 |
| Independent living | 0 | 0 | 0 | 0 |
| Residential employment | 0 | 0 | 0 | 0 |
| Residential accommodation | 1 | 16 | 0 | 17 |
| Secure Children's Homes | 0 | 0 | 1 | 1 |
| Children's Homes | 18 | 41 | 0 | 59 |
| Residential Care Home | 0 | 0 | 0 | 0 |
| NHS/Health Trust | 0 | 0 | 0 | 0 |
| Family Centre | 0 | 0 | 0 | 0 |
| Young Offender Institution | 0 | 0 | 4 | 4 |
| Residential school | 0 | 0 | 0 | 0 |
| Other placements | 5 | 19 | 1 | 25 |
| Temporary placement | 0 | 0 | 0 | 0 |
| Total placements | 242 | 176 | 85 | 503 |

CLA placements out of borough



Number of placements in the last 12 months

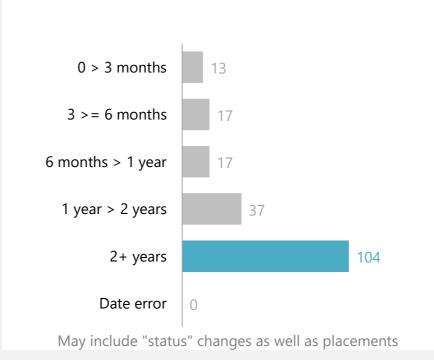


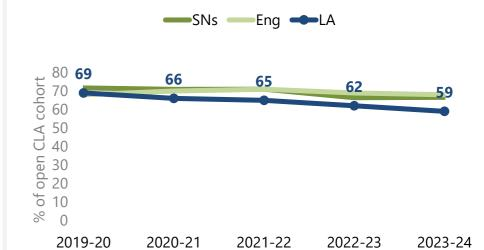


Due to limited data in the Annex A dataset, ChAT does not present short-term stability alongside published statistics

Duration of placements

Duration of latest placement for each current CLA aged under 16 who have been looked after for 21/2 years or more





Comparing long term placement stability

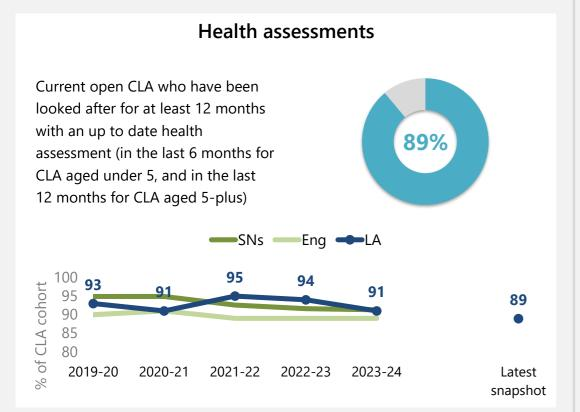
Due to limited data in the Annex A dataset, ChAT does not present long-term stability alongside published statistics

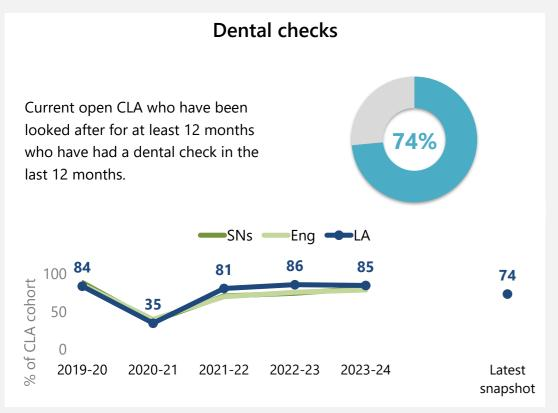
Children Looked After (CLA) health and missing/absent from placement

Snapshot 25/03/2025

Health

370 current open CLA looked after for at least 12 months





Missing from placement

Number of missing episodes per CLA

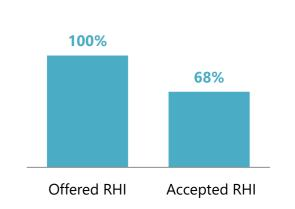


74 of 580 looked after children had a missing incident in the last 12 months

| | Latest data | LA 23-24 | SNs 23-24 | Eng 23-24 |
|--|-------------|----------|-----------|-----------|
| Number of all CLA with a missing incident | 74 of 580 | 83 | | |
| Percentage of all CLA with a missing incident | 13% | 12% | 11% | 11% |
| Total number of missing incidents for all CLA | 544 | 431 | | |
| Average number of incidents per CLA who went missing | 7.4 | 5.2 | 6.7 | 6.5 |

Missing incidents - return home interviews

| | Latest data | |
|---|-------------|-----|
| Missing children offered return interview | 74 of 74 | ### |
| Missing children not offered return interview | 0 of 74 | 0% |
| Missing children return interview offer not recorded | 0 of 74 | 0% |
| Missing children where return interview was n/a | 0 of 74 | 0% |
| | Latest data | |
| Missing children accepted return interview | 50 of 74 | 68% |
| Missing children not accepted return interview | 20 of 74 | 27% |
| Missing children return interview acceptance not recorded | 4 of 74 | 5% |
| | | |



Absent from placement

13 of 580 looked after children had an absent incident in the last 12 months

| | Latest data | LA 23-24 | SNs 23-24 | Eng 23-24 |
|---|-------------|----------|-----------|-----------|
| Number of all CLA with an absent incident | 13 of 580 | С | | |
| Percentage of all CLA with an absent incident | 2% | С | 2% | 2% |
| Total number of absent incidents for all CLA | 22 | С | | |
| Average number of incidents per CLA who were absent | 1.7 | С | 8.0 | 4.0 |

Care leavers eligibility, PA allocation and pathway plans

Snapshot 25/03/2025

469 care leavers who have reached the threshold for receiving leaving care services

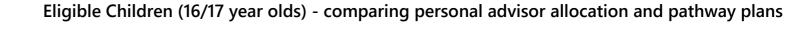
Care leavers by age and eligibility

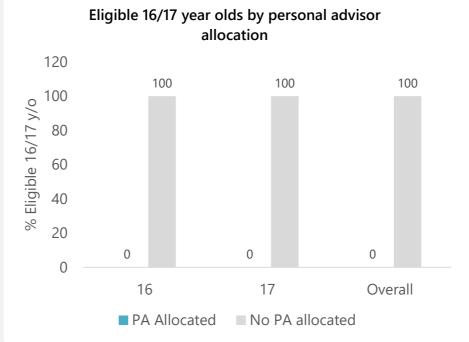
(where highlighted, please check eligibility/age criteria)

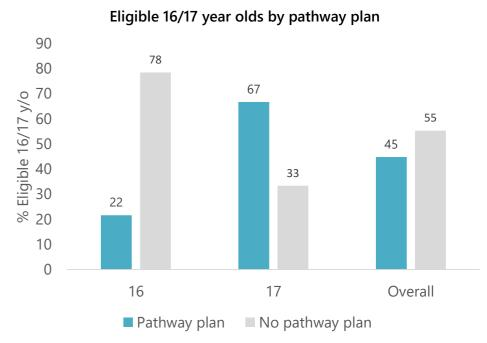
| | Eligible | Relevant | Former Relevant | Qualifying | Other | Total |
|-------|----------|----------|--------------------|------------|-------|-------|
| 16 | 51 | 1 | 0 | 0 | 0 | 52 |
| 17 | 54 | 3 | 0 | 3 | 0 | 60 |
| 18 | 0 | 0 | 55 | 3 | 0 | 58 |
| 19 | 0 | 0 | 60 | 2 | 0 | 62 |
| 20 | 0 | 0 | 58 | 2 | 0 | 60 |
| 21 | 0 | 0 | 61 | 0 | 0 | 61 |
| 22 | 0 | 0 | 40 | 0 | 0 | 40 |
| 23 | 0 | 0 | 41 | 0 | 0 | 41 |
| 24 | 0 | 0 | 35 | 0 | 0 | 35 |
| Other | 0 | 0 | 0 | 0 | 0 | 0 |
| Total | 105 | 4 | 350 | 10 | 0 | 469 |

Care leaver eligibility summary (please refer to DfE guidance for full eligibility criteria)

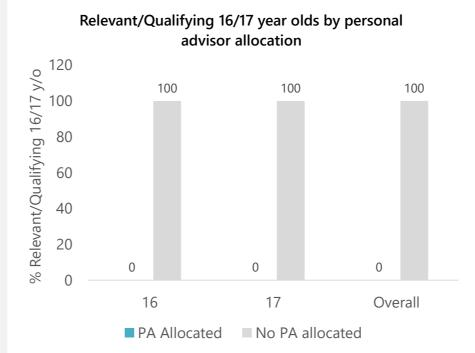
| eligibility criteria) | | |
|--|--|--|
| Eligible | ~ Age 16 or 17 ~ Has been looked after for at least 13 weeks since age 14 (can be multiple periods) ~ Currently looked after | |
| Relevant | ~ Age 16 or 17 ~ Has been looked after for at least 13 weeks since age 14 (can be multiple periods) ~ Looked after on or after their 16th birthday ~ No longer looked after | |
| Former Relevant | ~ Aged between 18 and 25 ~ Previously an eligible or relevant child (see above definitions) | |
| Qualifying (Annex A requires only those requesting and receiving a | ~ Aged between 16 and 21 (or 25 if in education) | |
| service) | ~ were looked after prior to becoming subject to a SGO | |

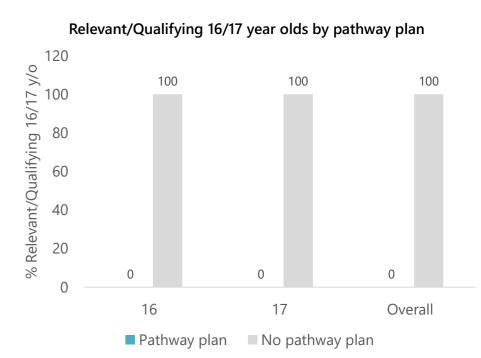






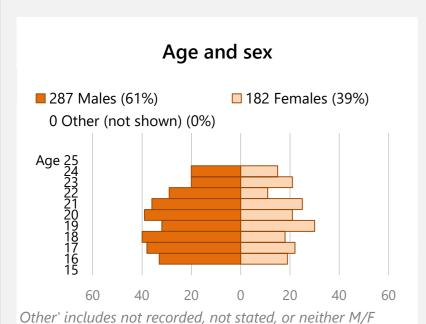
Relevant and Qualifying Children (16/17 year olds) - comparing personal advisor allocation and pathway plans





Snapshot 25/03/2025

Care leavers demographics and UASC



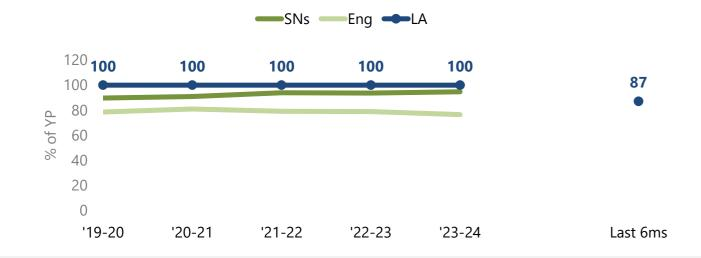
Ethnic background White 75% Mixed 7% Asian or Asian British 5% Black or black British 6% Other ethnic group 6% Not stated 0% Not recorded 0%

44 (9%) care leavers with a disability

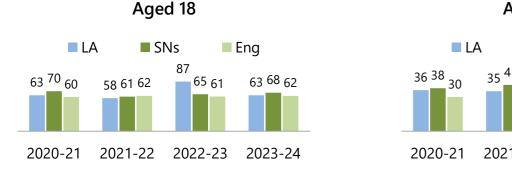
#REF!

Remained in care until aged 18

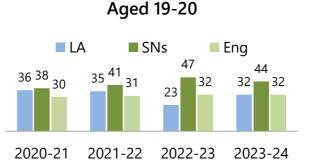
YP who ceased to be looked after aged 16-plus who were looked after until their 18th birthday



Remain with former foster carer

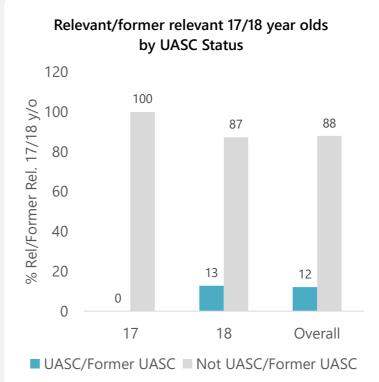


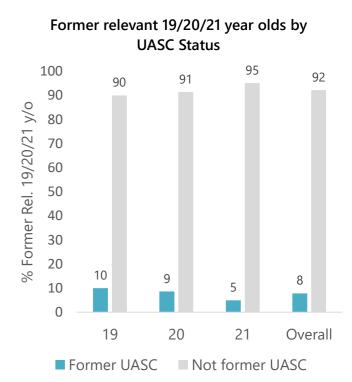
#REF!



Care leavers - UASC/Former UASC (16/17 year olds) Eligible 16/17 year olds by UASC Status Relevant/qualifying 16/17 year olds by **UASC Status** 100 120 90 у/0 100 100 80 у/о 70 Eligible 16/17 60 50 40 30 20 13 12 12 10 0 Overall 16 17 16 17 Overall ■ UASC ■ Not UASC ■ UASC ■ Not UASC

Care leavers - UASC/Former UASC (17/18 & 19/20/21 year olds)





10

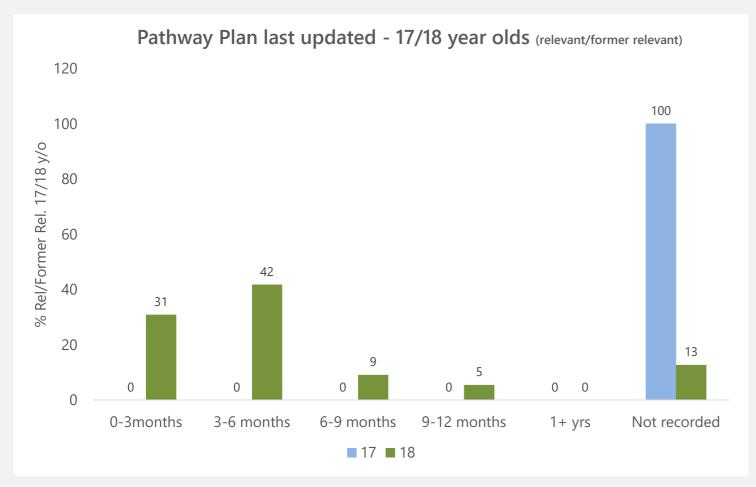
0

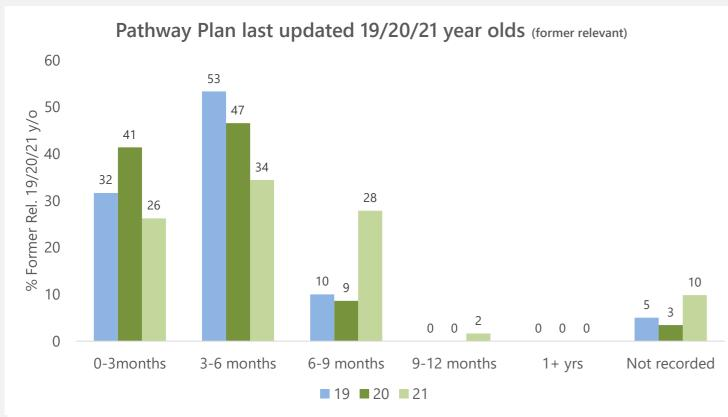
0-2 months

2-4 months

Snapshot 25/03/2025

Care leavers pathway plan and contact timescales





#REF!



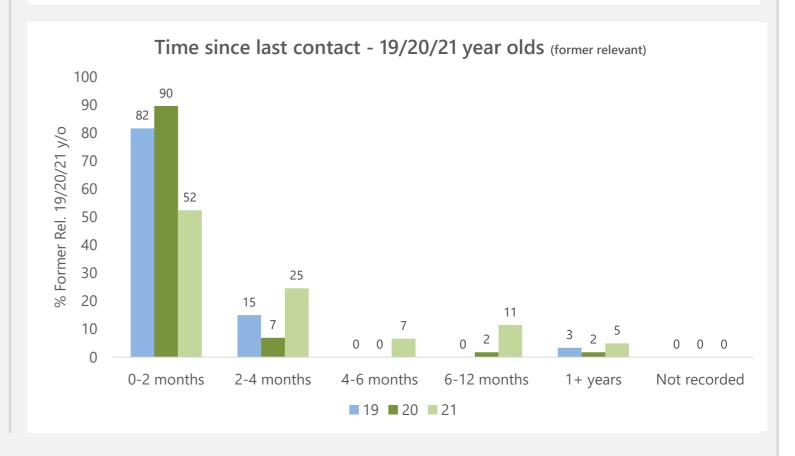
4-6 months

■ 17 **■** 18

6-12 months

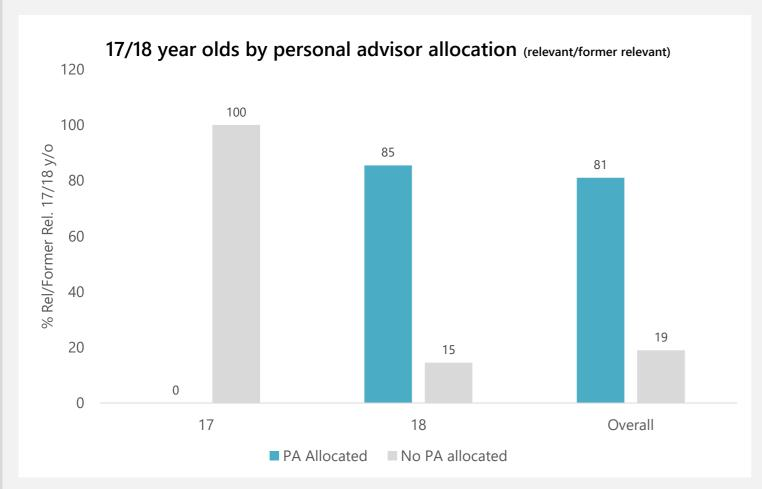
1+ years

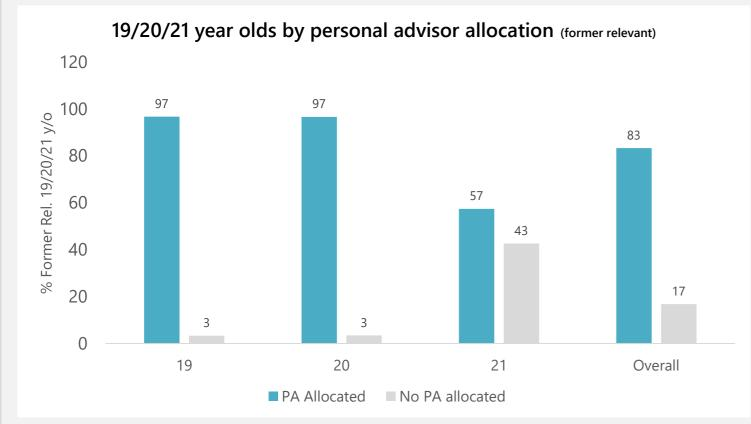
Not recorded



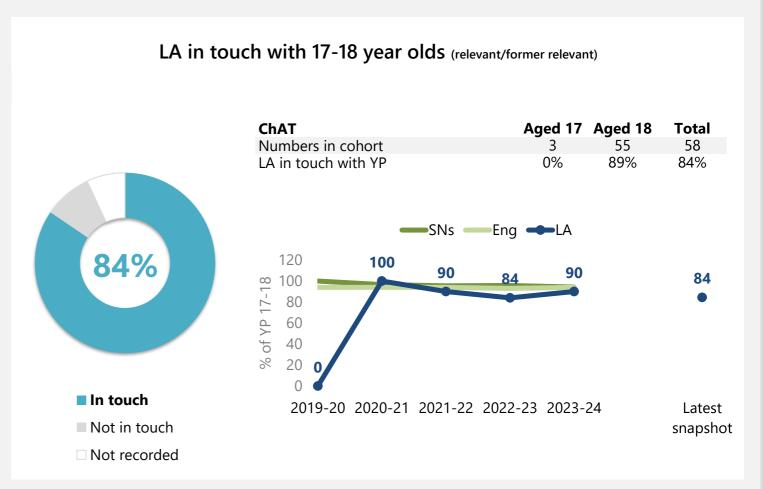
Snapshot 25/03/2025

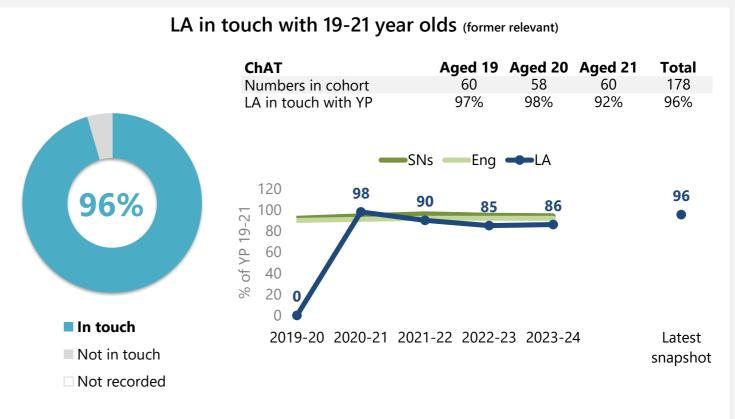
Care leavers PA allocation and in touch



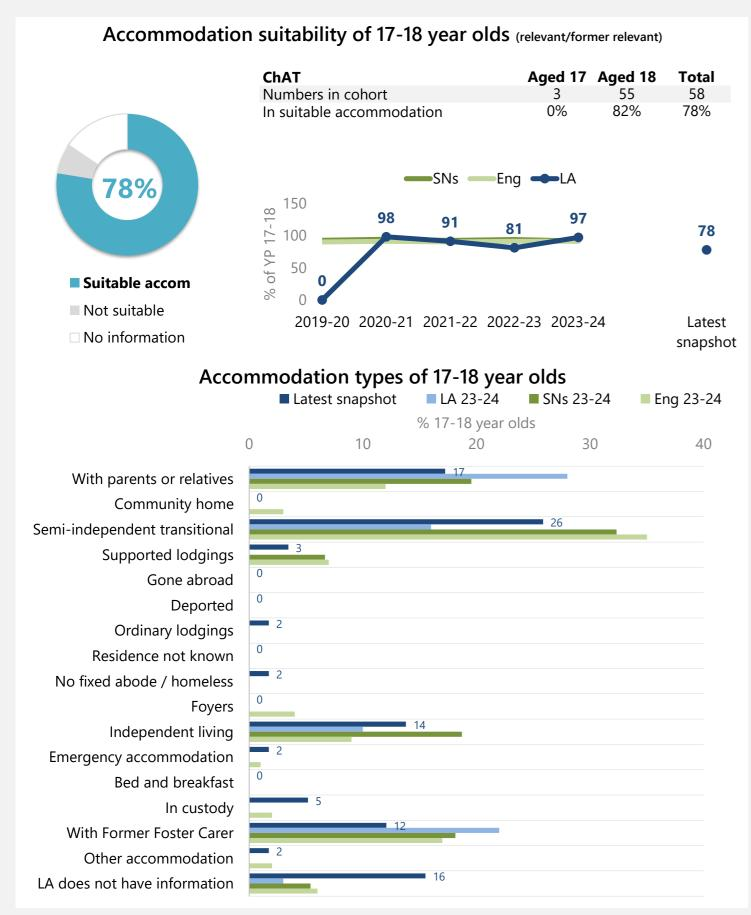


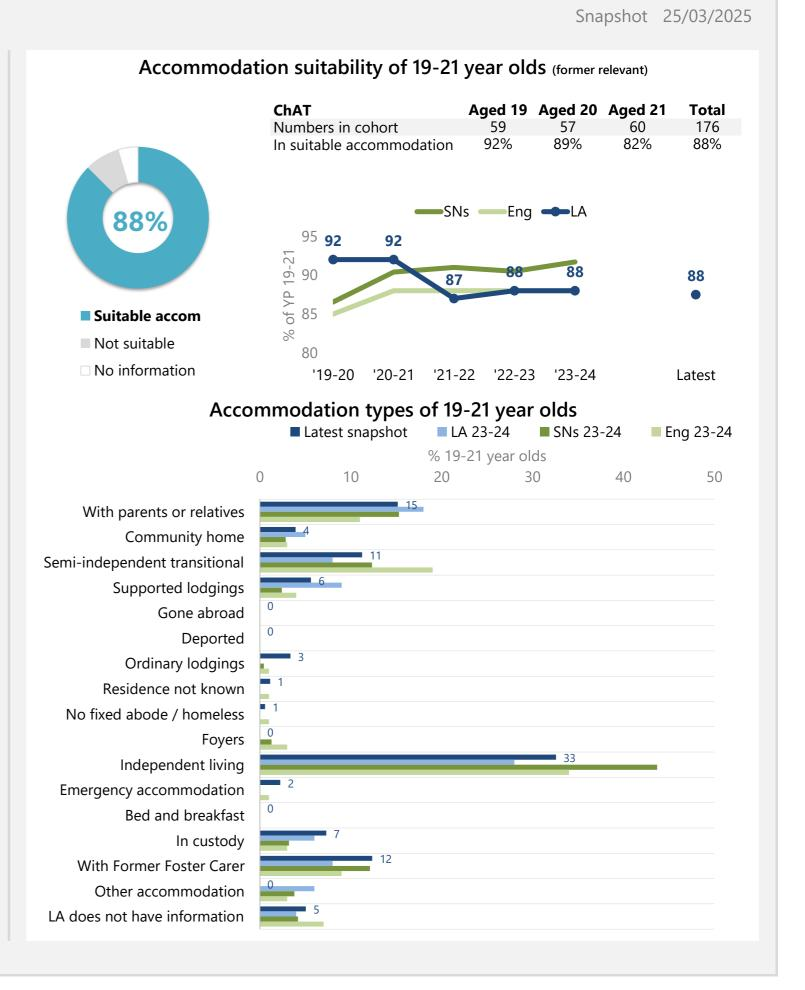
#REF!





Care leavers accommodation suitability and type





Snapshot 25/03/2025

Care leavers activity (Education, Employment, or Training)

