Data to Insight is the sector-led service for local authority children's data professionals, working with support from the ADCS, DLUHC, DfE and Ofsted to help make better use of data.

# **Children's services Analysis Tool (ChAT)** Based on Ofsted's ILACS Annex A dataset / Inspection Report

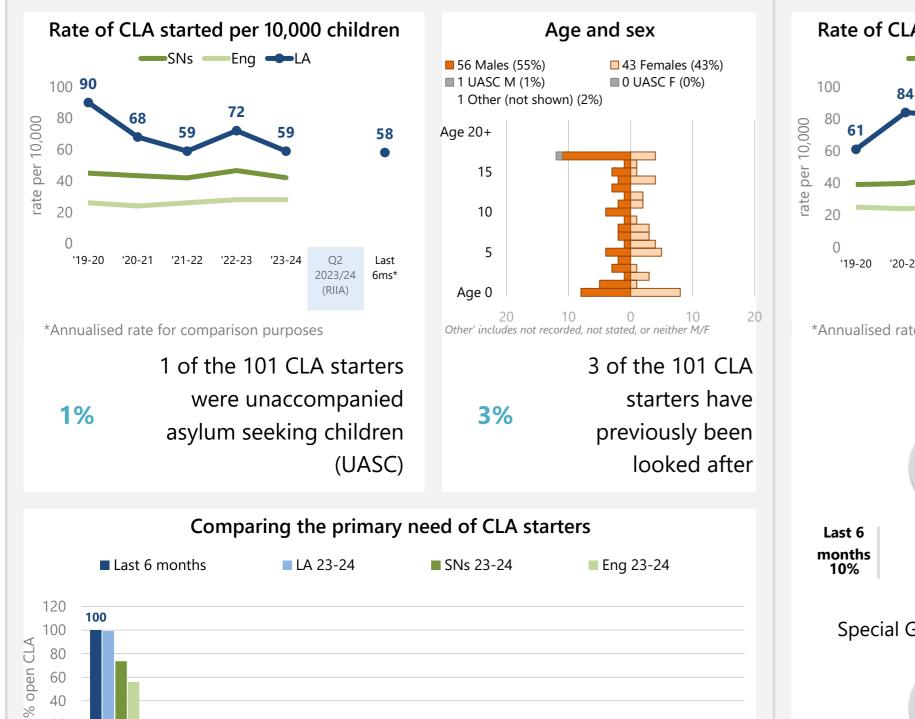
# Middlesbrough

30 June 2025



Children Looked After (CLA) started and ceased in the last 6 months

# 101 CLA started in the last 6 months



0

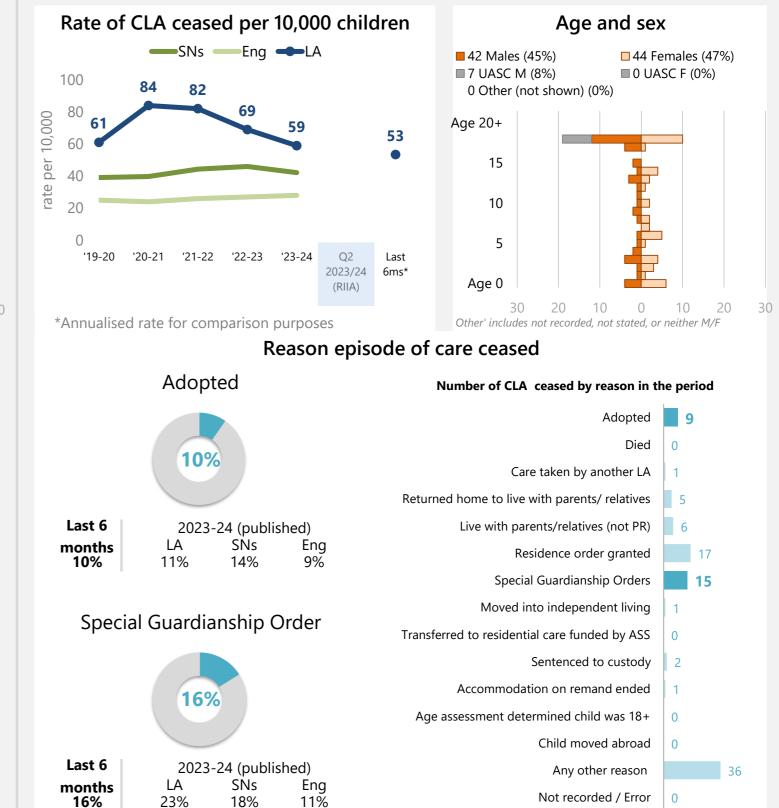
Not

recorded

0

Code error

# 93 CLA ceased in the last 6 months



40

20

0

Λ

Abuse or

neglect

Child's

disability

0

Parents

illness or

disability

0

Family in

0

Family

acute stress dysfunction unacceptable

0

Socially

behaviour

0

Low income

0

Absent

parenting



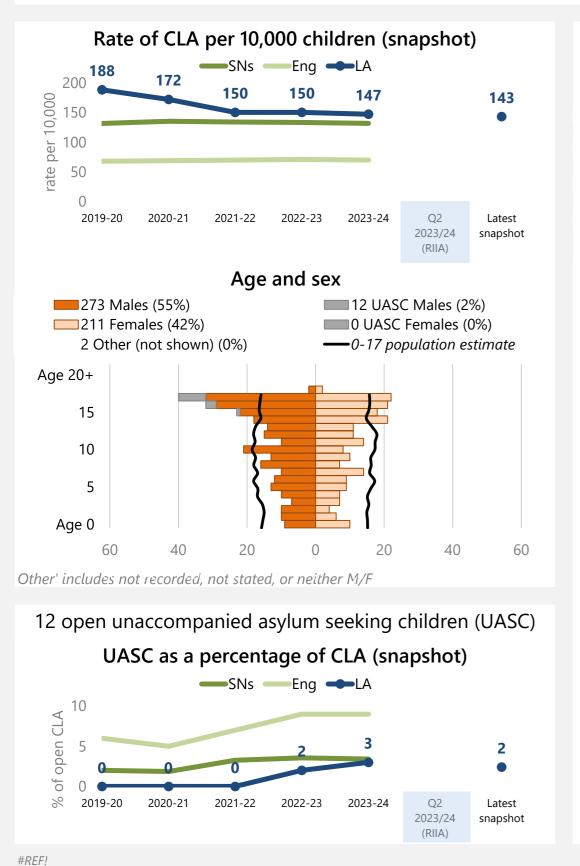
from 31/12/2024 to 30/06/2025

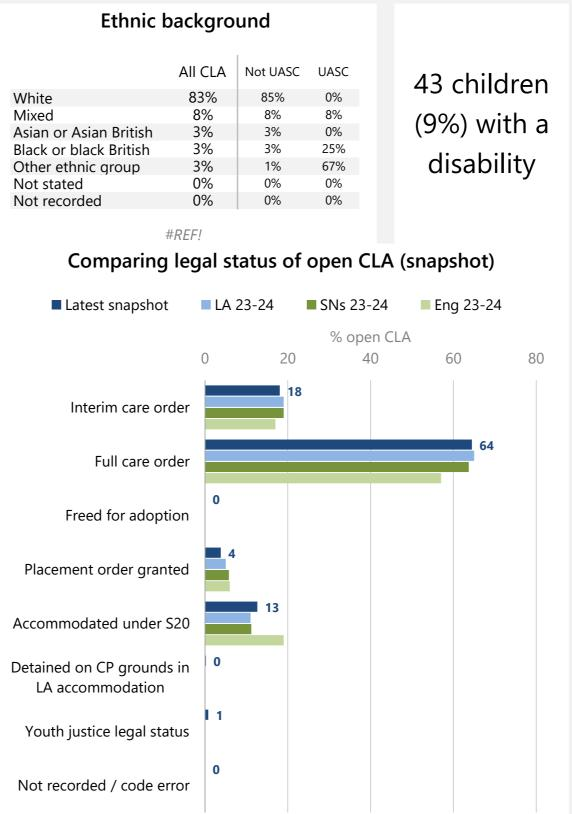
Adopted	9
Died	0
Care taken by another LA	1
Irned home to live with parents/ relatives	5
Live with parents/relatives (not PR)	6
Residence order granted	17
Special Guardianship Orders	15
Moved into independent living	1
sferred to residential care funded by ASS	0
Sentenced to custody	2
Accommodation on remand ended	1
ge assessment determined child was 18+	0
Child moved abroad	0
Any other reason	
Not recorded / Error	0

30 June 2025

## Children Looked After (CLA) with an open episode of care

# 498 Children Looked After (CLA) with an open episode of care





### Snapshot 30/06/2025

### Permanence plan

	Number	%
Return to family	84	17%
Adoption	25	5%
SGO/CAO	45	9%
Supported living	28	6%
L/T residential	42	8%
L/T fostering	199	40%
Other	60	12%
Not recorded	15	3%

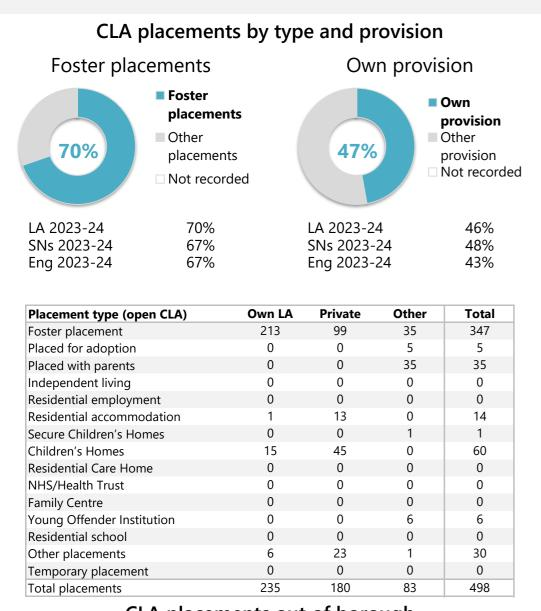
### Time since latest review

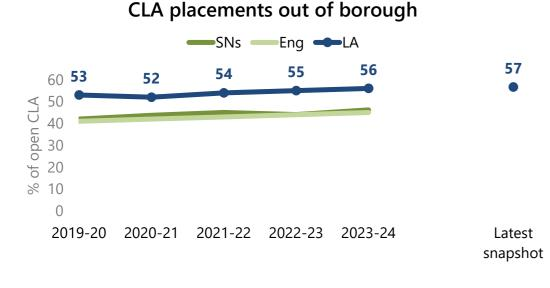
a) 0 > 3 months	47%
b) 3 > 6 months	39%
c) 6 > 9 months	6%
d) 9 > 12 months	1%
e) 1 year or more	0%
No review (New CLA <1month)	5%
No review (CLA 1+ month)	1%
Date error	0%

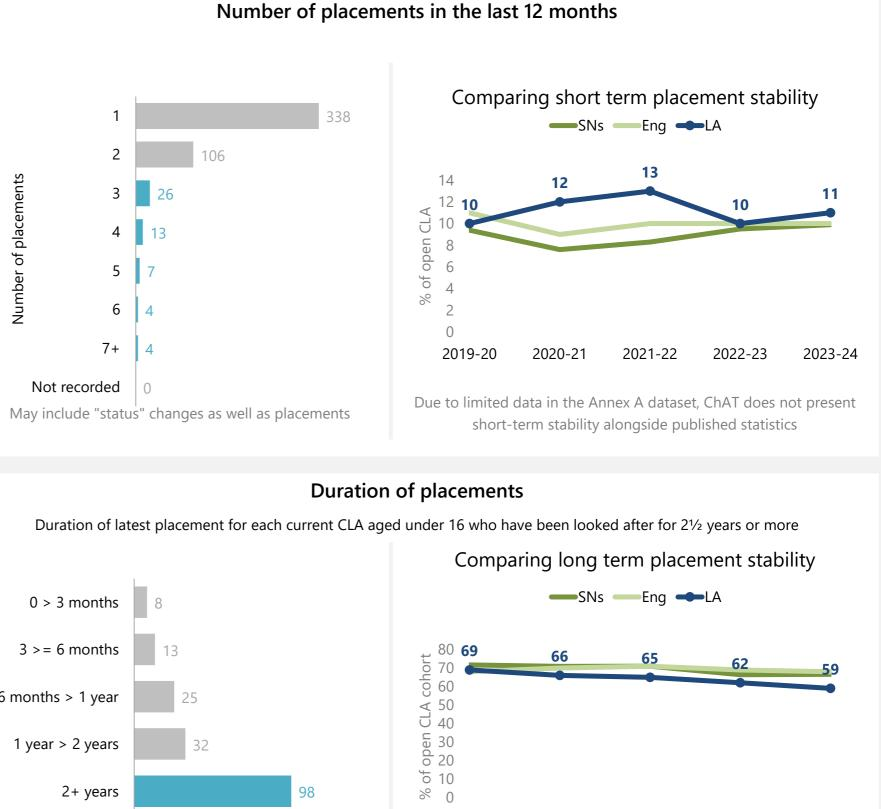
### Time since the child was last seen

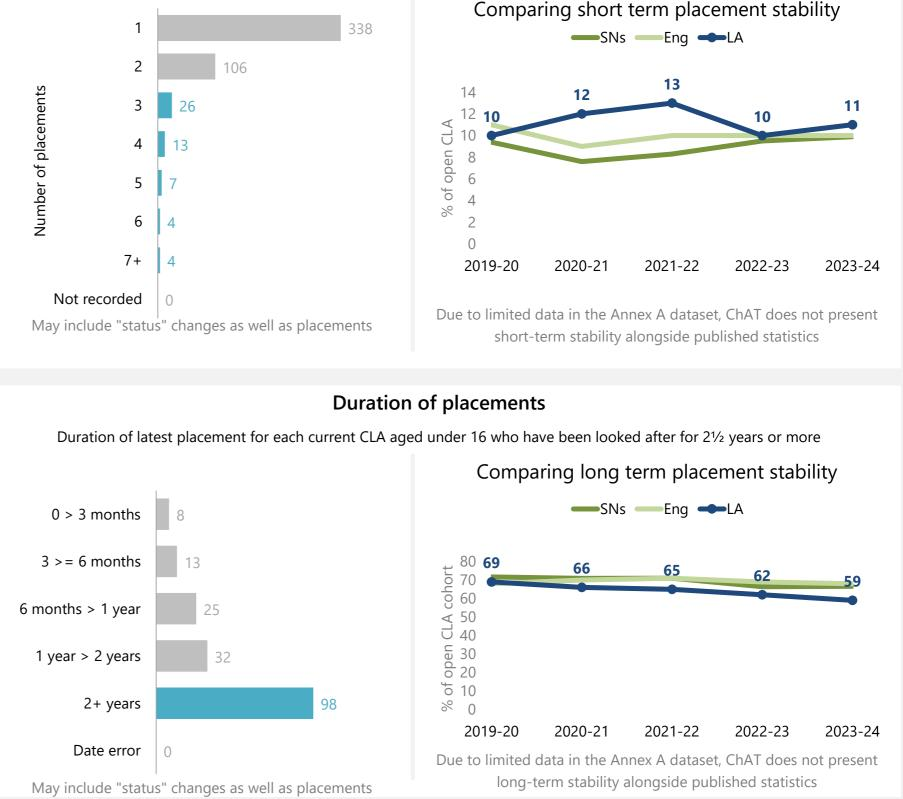
In the last 6 weeks	77%
6 - 12 weeks ago	16%
12 - 18 weeks ago	5%
18 or more weeks ago	0%
No visit (New CLA<1month)	1%
No visit (CLA 1+month)	0%
Date error	0%


# Children Looked After (CLA) placements



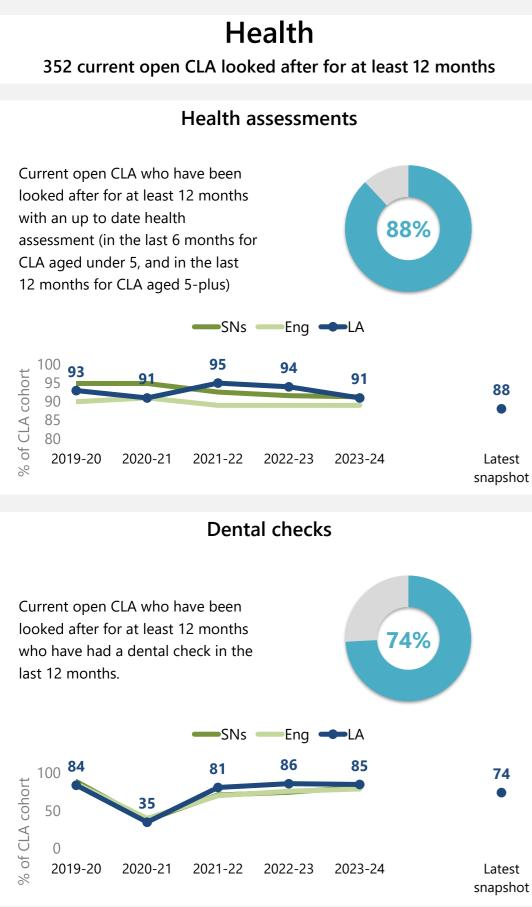


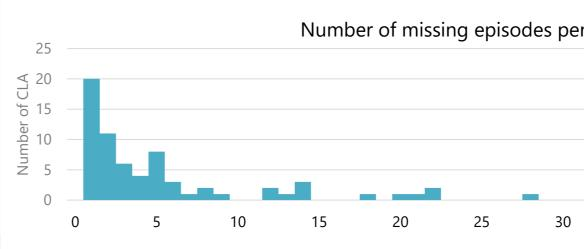






# Children Looked After (CLA) health and missing/absent from placement





	Latest data
Number of all CLA with a missing incident	72 of 591
Percentage of all CLA with a missing incident	12%
Total number of missing incidents for all CLA	536
Average number of incidents per CLA who went missing	7.4

	Latest data	
Missing children offered return interview	69 of 72	96
Missing children not offered return interview	0 of 72	0
Missing children return interview offer not recorded	1 of 72	1
Missing children where return interview was n/a	2 of 72	3
	Latest data	
Missing children accepted return interview	54 of 69	78
Missing children not accepted return interview	13 of 69	19
Missing children return interview acceptance not recorded	2 of 69	3

### Page 15 Snapshot 30/06/2025 Missing from placement Number of missing episodes per CLA 35 40 45 50+ 72 of 591 looked after children had a missing incident in the last 12 months LA 23-24 SNs 23-24 Eng 23-24 83 12% 11% 11% 431 5.2 6.7 6.5 Missing incidents - return home interviews 96% 96% 0% 78% 1% 3% 78% 19% 3% Offered RHI Accepted RHI Absent from placement

9 of 591 looked after children had an absent incident in the last 12 months

	Latest data
Number of all CLA with an absent incident	9 of 591
Percentage of all CLA with an absent incident	2%
Total number of absent incidents for all CLA	15
Average number of incidents per CLA who were absent	1.7

#REF!

LA 23-24	SNs 23-24	Eng 23-24		
С				
С	2%	2%		
С				
С	0.8	4.0		

### Care leavers eligibility, PA allocation and pathway plans

493 care leavers who have reached the threshold for receiving leaving care services

care reavers by age and engineery						
	(where highlighted, please check eligibility/age criteria)					
	Eligible	Relevant	Former Relevant	Qualifying	Other	Total
16	52	0	0	0	0	52
17	57	5	0	5	0	67
18	0	0	66	3	0	69
19	0	0	60	1	0	61
20	0	0	56	3	0	59
21	0	0	59	1	0	60
22	0	0	48	0	0	48
23	0	0	40	0	0	40
24	0	0	37	0	0	37
Other	0	0	0	0	0	0
Total	109	5	366	13	0	493

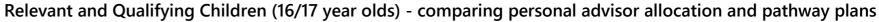
# Care leavers by age and eligibility

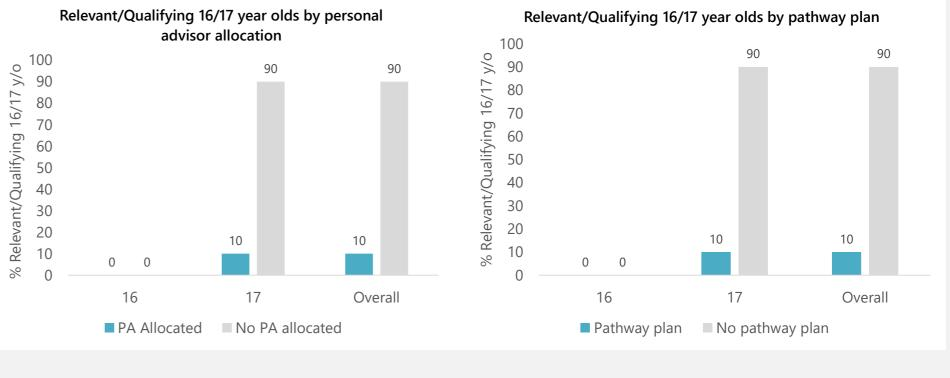
Care leaver eligibility summary	(please refer to DfE guidance for full
eligibility criteria)	

Eligible	~ Age 16 or 17 ~ Has been looked after for at least 13 weeks since age 14 (can be multiple periods) ~ Currently looked after
Relevant	~ Age 16 or 17 ~ Has been looked after for at least 13 weeks since age 14 (can be multiple periods) ~ Looked after on or after their 16th birthday ~ No longer looked after
Former Relevant	~ Aged between 18 and 25 ~ Previously an eligible or relevant child (see above definitions)
Qualifying (Annex A requires only those requesting and receiving a service)	<ul> <li>Aged between 16 and 21 (or 25 if in education)</li> <li>Looked after on or after their 16th birthday</li> <li>Not looked after for at least 13 weeks since age 14 or</li> <li>privately fostered after the age of 16 but before the age of 18 or</li> <li>were looked after prior to becoming subject to a SGO</li> </ul>

### Eligible 16/17 year olds by personal advisor Eligible 16/17 year olds by pathway plan allocation 80 73 120 68 70 100 °∕ 60 74 51 49 32 27 26 ≈ 20 20 10 0 0 0 16 17 Overall 16 17 PA Allocated No PA allocated Pathway plan No pathway plan

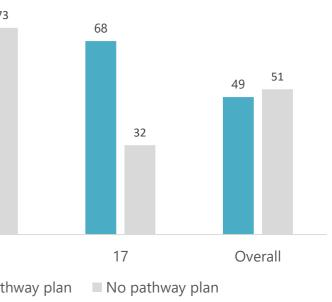
### Eligible Children (16/17 year olds) - comparing personal advisor allocation and pathway plans





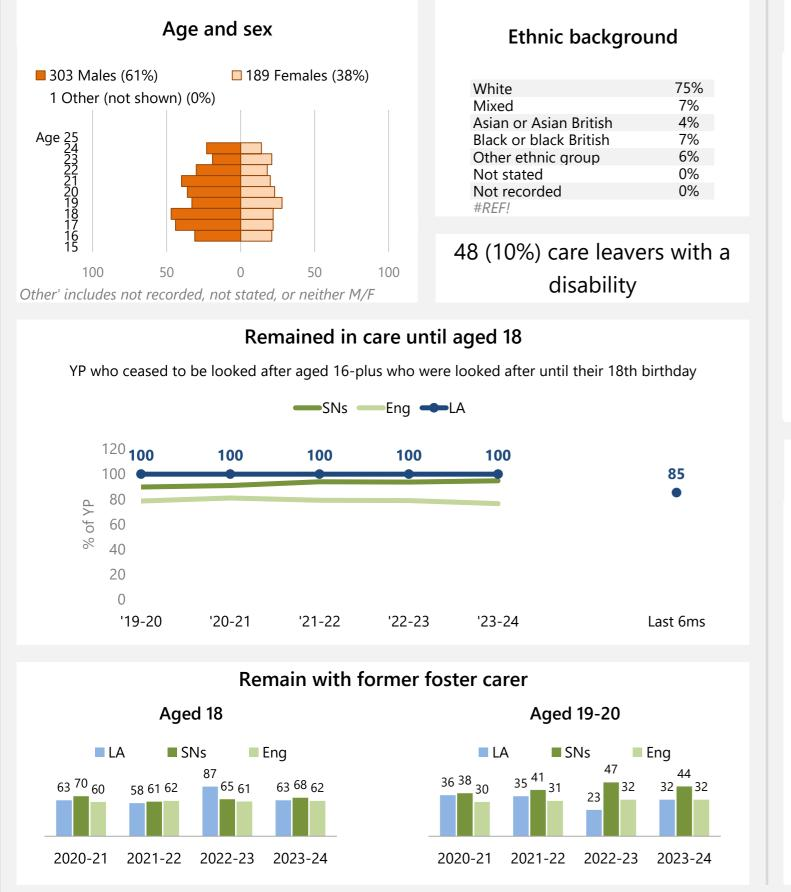
# **Page 16**

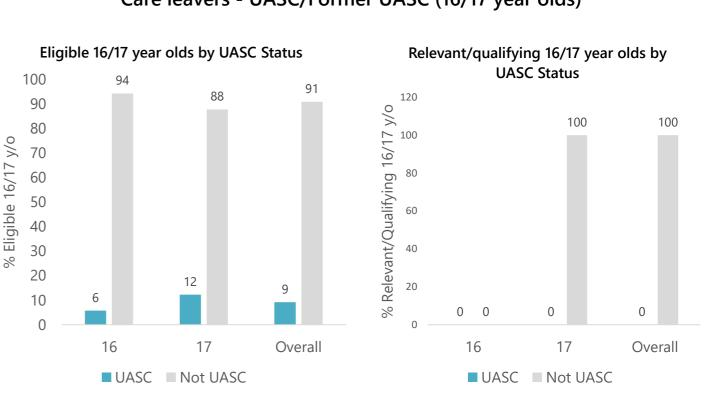
Snapshot 30/06/2025



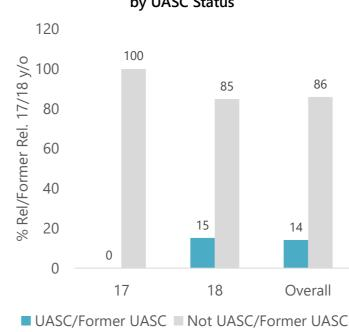
### 30 June 2025

### Care leavers demographics and UASC









Relevant/former relevant 17/18 year olds by UASC Status



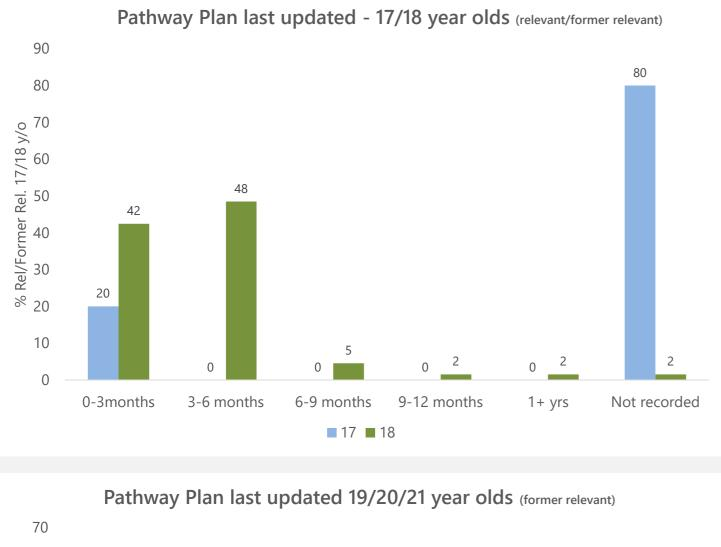
Snapshot 30/06/2025

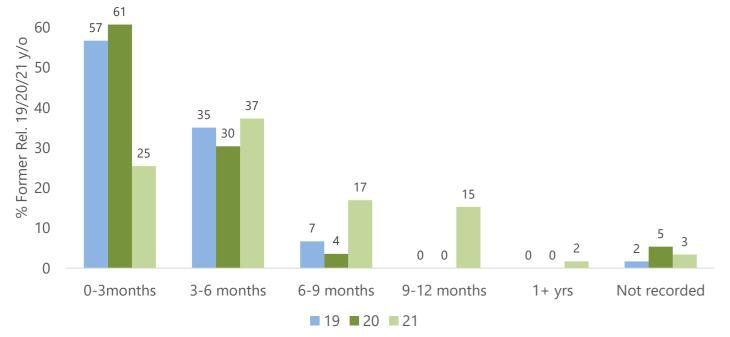
### Care leavers - UASC/Former UASC (16/17 year olds)

### Former relevant 19/20/21 year olds by **UASC Status** 100 92 92 91 91 90 y/o 80 Rel. 19/20/21 70 60 50 40 Former [ 30 20 % 9 8 9 8 10 0 20 19 21 Overall ■ Former UASC ■ Not former UASC

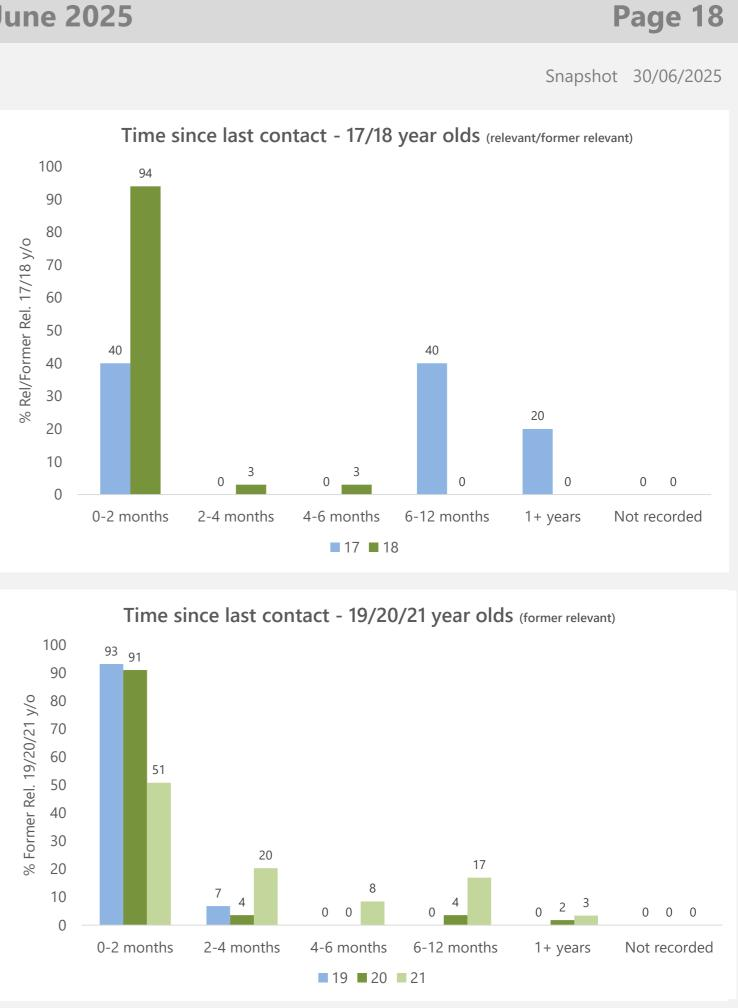
30 June 2025

### Care leavers pathway plan and contact timescales



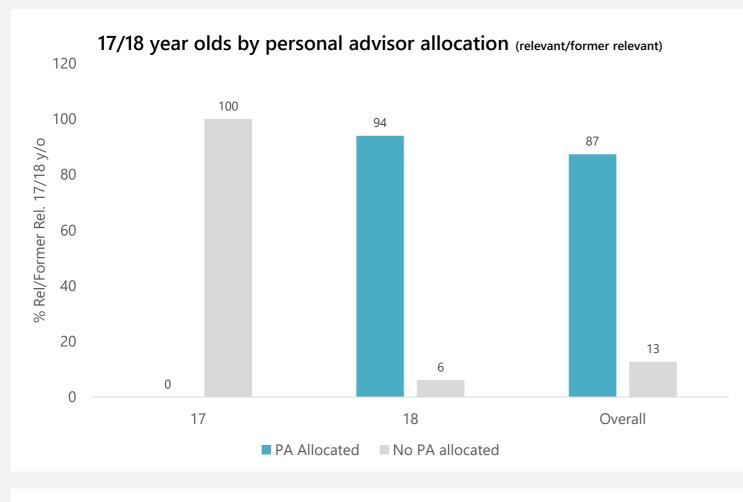


#REF!

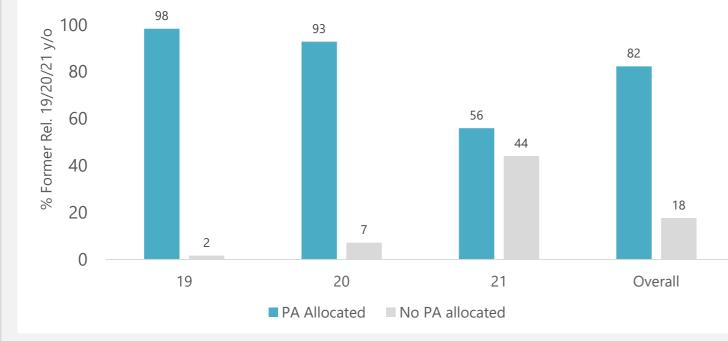


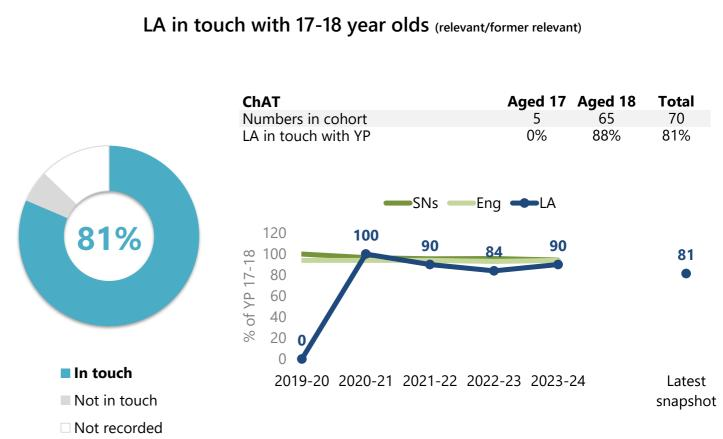
### 30 June 2025

### Care leavers PA allocation and in touch

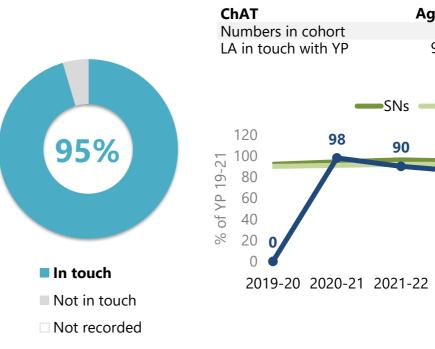












### Snapshot 30/06/2025

<b>Aged 19</b> 60	<b>Aged 20</b> 56	<b>Aged 21</b> 59	<b>Total</b> 175
97%	93%	97%	95%

90	85	86	9
	00		

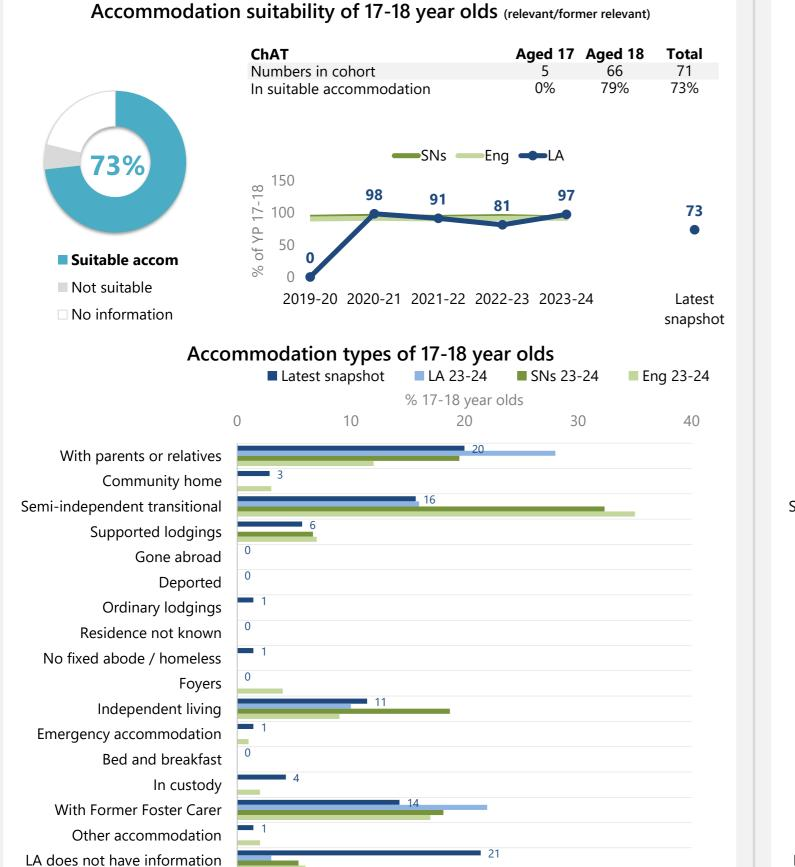
Eng 📥 LA

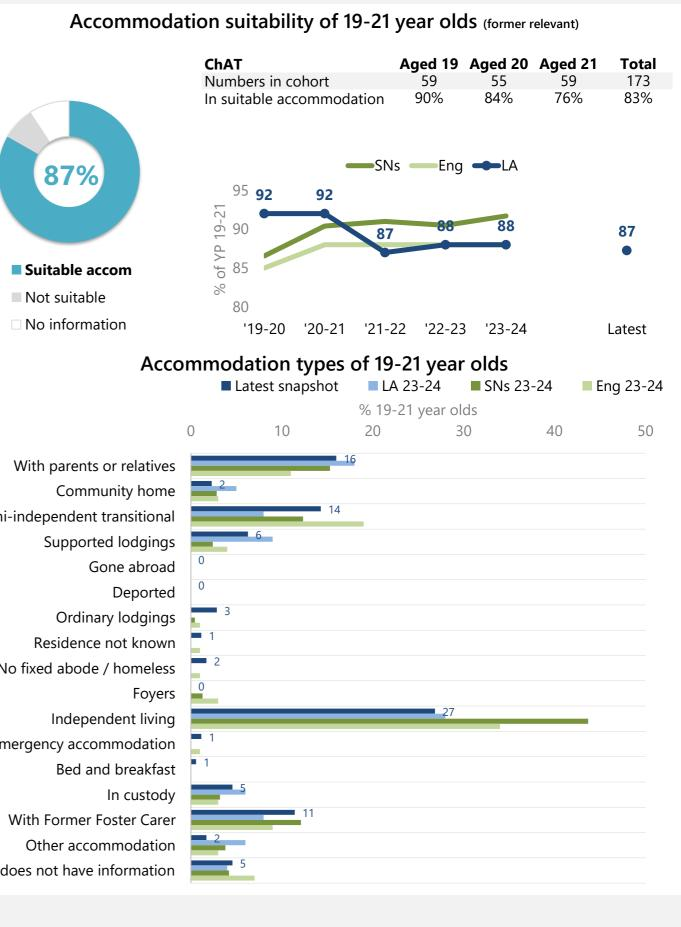
2019-20 2020-21 2021-22 2022-23 2023-24

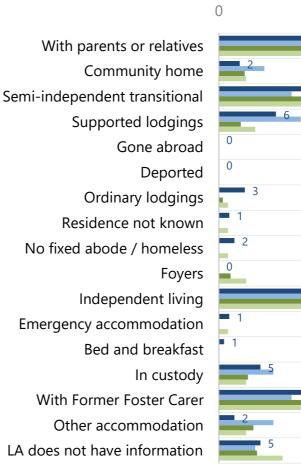
Latest snapshot

30 June 2025

## Care leavers accommodation suitability and type



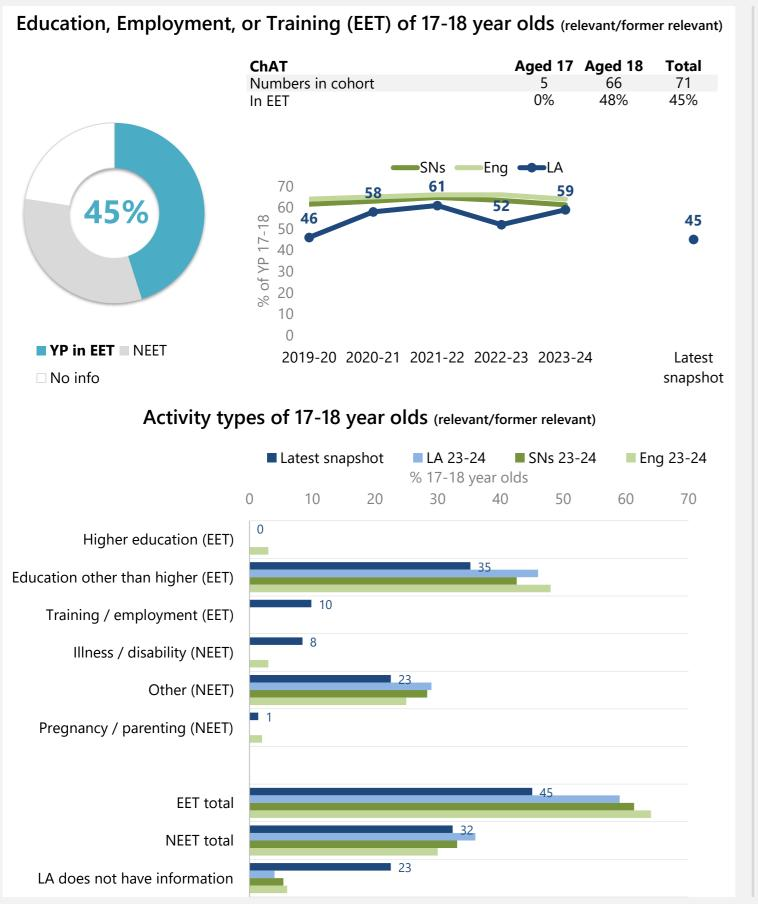


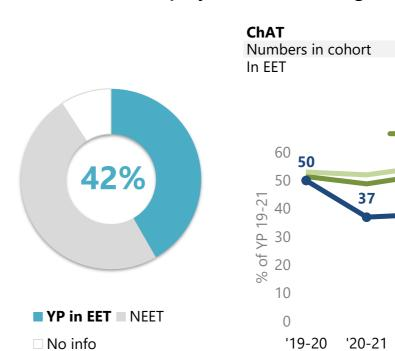


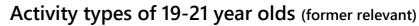
Snapshot 30/06/2025

30 June 2025

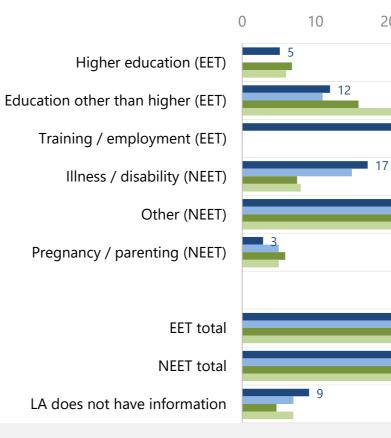
# Care leavers activity (Education, Employment, or Training)







Latest snapshot



#REF!

Snapshot 30/06/2025

### Education, Employment, or Training (EET) of 19-21 year olds (former relevant)

	Aged 19	Aged 20	Aged 21	Total
	60	56	59	175
	48%	39%	37%	42%
<b>S</b> Ns	5	<b>—</b> LA		
38	47	44		42 ●

'20-21 '21-22 '22-23 '23-24 Latest

	■ LA 23-24 % 19-21 year c	SNs 23-24	En 📕	g 23-24
20	30	40	50	60
	25			
7				
	29			
		42		
			49	